

GREAT NORTHERN EQUIPMENT



























2017 NATIONAL PRODUCT CATALOG

SERVING THE FOLLOWING INDUSTRIES: AGRICULTURE, COMMERCIAL, HARDWARE, LAWN & GARDEN, RENTAL

ADVANTAGES OF

WORKING WITH GNE





Established over 30 years ago, GNE is a diverse company that manufactures and distributes top quality equipment. We realize you need to find economical solutions and be innovative to find profitable avenues for all. Our national distribution area covers all 50 states. We provide quality products and trusted brands to the hardware, lawn and garden, rental, agriculture and power equipment industries.



www.facebook.com/GreatNorthernEquipment



www.twitter.com/GNEquip



BECOME A DEALER

- Represent additional product lines
- · Increase your market share/profits
- *Qualifying initial stocking order must be placed according to dealer program



FREIGHT PROGRAMS

- We'll assist in customizing your order to fit the most units on a pallet to conserve freight
- Flat fee shipping rates now available
- Same day shipping on in-stock parts when you place your order by 2 p.m.



TABLE OF CONTENTS

FOR GNE PRODUCT

Represents lines for which GNE is a manufacturer and distributor.

ACCEL/MAG 1	
Grease	
Hydraulic Fluid Motor Oils	
Motor Oils	50
APACHE	
Hoses	48
Pump Accessories	 48
BANJO	
Centrifugal Pump Only Kits	
Transfer Pumps	6
(BRAVE	
Earth Augers	
Hydraulic Power Packs	
Log Splitters & Accessories	
Pressure Washers & Accessories . Pumps	
Skid Steer Plate Display	
Trenchers	

CEI	
Chipper Knives	58
Stump Grinder Teeth 52	-56, 58
Stump Grinder Pockets	. 52-56
Stump Grinder Bolts	58
Stump Grinder Wheels	. 56-57
DOSKO	
Brush Chippers	20
Stump Grinders & Accessories	
DRAINZIT	
Oil Changing Aids	49
GDI	
Meters	48
INDUSTRIAL AIR	
Air Compressors	. 22-24
IRON & OAK	
Log Splitters & Accessories	. 26-28

JRCO	
Aerators	. 31
Blower Buggy Carrier	32
Broadcast Spreaders	. 30
Dethatchers	30
Leaf Blade Plow	32
Transporter	. 33
Zero-Turn Sprayer	. 33
KINDLING CRACKER Kindling Splitter	35
MAXIM	7
MAXIM Aerators	43
•	
Aerators	44
Aerators Edgers Plows 37 Sprinklers	44 42 45
Aerators Edgers Plows 37 Sprinklers Tillers 37	44 42 45 -42
Aerators Edgers Plows 37 Sprinklers	44 42 45 -42
Aerators Edgers Plows 37 Sprinklers Tillers 37	44 42 45 -42

GROWTH AT GNE

EXPANDED OFFERINGS

In February, GNE purchases the assets of Dosko, a tree care equipment line.
Production is moved from California to Minnesota. In March, GNE also acquired K&M Manufacturing, an agricultural aftermarket parts supplier.

In June, GNE purchases the assets of Brave and Iron & Oak log splitter equipment lines.
Production is moved from Illinois to Minnesota. The Brave product offering grows.

In February, GNE purchases the assets of Maxim Manufacturing Corporation, a line of lawn and garden equipment. Production is gradually moved from Mississippi to Minnesota.

2010

2012 2013

2015

2016

In February, GNE purchases CEI and Perma-Wrap™. These lines bring the first e-commerce websites to GNE. In June, GNE purchases JRCO, a line of heavy-duty attachments for commercial mowers. Production is moved to GNE's nearby Rogers, Minn. facility.

GREAT NORTHERN EQUIPMENT ERS WANTED

Looking to expand your product offering?

Our portfolio includes several well respected commercial quality outdoor power equipment lines.



braveproducts.com

Phone:

(800) 350-8739 (763) 428-0304

Fax:

(866) 779-9963

Email:

sales@braveproducts.com







A GNE BRAND

dosko.com

Phone:

(866) 298-3659 (763) 428-5079

Fax:

(866) 779-9963

Email:

sales@dosko.com





a gne brand

ironandoak.com

Phone:

(800) 817-1005 (763) 428-0305

Fax:

(866) 779-9963

Email:

sales@ironandoak.com







jrcoinc.com

Phone:

(800) 966-8442

(763) 428-0306 Fax:

(866) 779-9963

Email:

info@jrcoinc.com





a gne brand

maximmfg.com

Phone:

(800) 621-2789

(763) 428-6098

Fax:

(866) 779-9963

Email:

sales@maximmfg.com







PUMP KITS TRANSFER PUMPS









POLY TRANSFER PUMPS POWERED BY HONDA

- High strength polypropylene
- Self-priming
- Corrosion resistant
- Lightweight portable
- High performance impellers







205PH-5-GC.BAN

300PH-6-200.BAN

ITEM #	ENGINE	OIL ALERT	CAPACITY	START	GPM	IMPELLER	SEALS	WEIGHT	RETAIL
205PH-5-GC	Honda GC160, 160cc	No	2"	Recoil	190	5-Vane	EPDM	50 lbs	\$429
205PH-5-160	Honda GX160, 163cc	Yes	2"	Recoil	190	5-Vane	EPDM	50 lbs	\$559
205PH-5-160E	Honda GX160, 163cc	Yes	2"	Electric	190	5-Vane	EPDM	58 lbs	\$799
205PH-6-200	Honda GX200, 196cc	Yes	2"	Recoil	190	5-Vane	EPDM	50 lbs	\$579
215PH-5-160	Honda GX160, 163cc	Yes	2"	Recoil	190	5-Vane	Viton	50 lbs	\$579
300PH-6-200	Honda GX200, 196cc	Yes	3"	Recoil	300	4-Vane	EPDM	50 lbs	\$659
300PH-6-200E	Honda GX200, 196cc	Yes	3"	Electric	300	4-Vane	EPDM	58 lbs	\$959



- Cast iron construction for rugged dependability
- Self-priming
- Stainless steel shaft sleeve to protect engine shaft
- High performance impellers





ITEM #	ENGINE	OIL ALERT	CAPACITY	START	GPM	IMPELLER	SEALS	WEIGHT	RETAIL
222PIH5	Honda GX160, 163cc	Yes	2"	Recoil	190	5-Vane	EPDM	148 lbs	\$1,899
222PIH6	Honda GX200, 196cc	Yes	2"	Recoil	300	5-Vane	EPDM	148 lbs	\$1,999











۲	'U	М	Ρ	U	Ν	LY	KI	15	
	-	-	ы		10				


CENTRIFUGAL

- Cast iron or polypropylene construction
- Self-priming
- Stainless steel shaft sleeve to protect engine shaft
- High performance impellers

205PO.BAN 225POI.BAN

ITEM#	MATERIAL	CAPACITY	IMPELLER	SEALS	WEIGHT	RETAIL
205PO	Polypropylene	2"	5-Vane	EPDM	10 lbs	\$199
215PO	Polypropylene	2"	5-Vane	Viton	10 lbs	\$219
300PO	Polypropylene	3"	4-Vane	EPDM	25 lbs	\$329
225POI	Cast Iron	2"	5-Vane	EPDM	60 lbs	\$599





NEW DESIGN PROVIDES COMMERCIAL FEATURES AT AN AFFORDABLE PRICE

These log splitters are packed with features including a redesigned high performance wedge, 4-stage hydraulic filtration system, log cradle, log dislodger and Honda engine.

Built to withstand heavy use and keep on running for years to come.



TACKLE THE TOUGHEST OF WOODS WITH EASE

The industrial I-beam provides added strength to prevent twisting. Change between the horizontal and vertical operating positions in seconds. For heavy logs, utilize the vertical operating position and split without lifting a log. A two-stage pump delivers the same amount of pressure as a single-stage pump, but with less horsepower and a Honda engine means it starts quickly time and time again for lasting reliability.



Log Splitter Features:

- Unique high performance wedge design makes splitting easier and more efficient
- Easily change from horizontal to vertical operating positions in seconds
- Industrial cylinder with Halite seals keeps constant and consistent pressure while splitting
- O-ring fittings on control valve make assembly easier and reduce leaks
- Two-stage pump to handle even the toughest jobs
- Manual tube keeps owner's manual handy
- Sherwin-Williams powder coat paint to withstand heavy use and weather elements
- Tow-ready with 2" ball hitch and chains
- · Highway-rated tires
- Optional fenders and engine guard

		Brave	e Consumer Series	BravePro Prosumer Series
ITEM NUMBER		VH1724GC NEW	VH1730GC NEW	VH1737GX NEW
RETAIL		\$1,649	\$1,899	\$2,199
ENGINE	Model	Honda GC160	Honda GC190	Honda GX270
	Displacement	160 cc	189 cc	270 cc
	Fuel Capacity	0.5 gallons	0.5 gallons	1.4 gallons
	Low Oil Shutdown	N/A	N/A	Standard
PUMP	Туре	Two-Stage	Two-Stage	Two-Stage
	Flow (GPM)	11	13	16
FRAME	Dimensions	83" L x 41" W x 39" H	83" L x 41" W x 41" H	83" L x 41" W x 41" H
	Bed Height	28"	30"	30"
	Machine Weight	500 lbs	525 lbs	550 lbs
OPERATION	Wedge Height	8"	8"	8"
	Auto Return	Yes	Yes	Yes
	Maximum Log Length	25"	25"	25"
	Maximum Log Diameter	16"	16"	16"
	Cycle Time	13 seconds	14 seconds	14 seconds
CYLINDER	Hydraulic Tank Capacity	7 gallons	7 gallons	7 gallons
	Hydraulic System Capacity	8 gallons	8.5 gallons	9 gallons
	Cylinder Diameter	4"	4.5"	5"
	Cylinder Length	24"	24"	24"
WHEELS	Fenders	Optional	Optional	Optional
	Maximum Towing Speed	45 MPH	45 MPH	45 MPH
WARRANTY		2-year (Consumer) / 90 Day (Commercial) Limited Warranty	2-year (Consumer) / 90 Day (Commercial) Limited Warranty	2-year (Consumer) / 1-year (Commercial) Limited Warranty

ITEM#	DESCRIPTION	RETAIL
795171	Fender Kit	\$105
GNE-1100-CVR	Universal Log Splitter Cover (See more details on page 47.)	\$90

DUAL ACTION LOG SPLITTER

20 TON SPLITTING FORCE

- Horizontal operation
- Splits on both the forward and reverse stroke to split twice as fast as traditional splitters
- Horizontal operation
- Full size log table prevents logs from rolling off once split
- 8" carbon steel wedge has two tapered edges to allow easier splitting in both directions
- Clevis cylinder (4" X 24") with 1.75" rod
- 11 GPM, horizontal, two-stage pump
- 3.0 gallon hydraulic tank
- Adjustable jack stand with 2" ball hitch and safety chains
- Powder coat finish for added durability
- 2-year (consumer) / 1-year (commercial) limited warranty



ITEM #	ENGINE	CYCLE TIME	MAXIMUM LOG LENGTH	CUTTING DEPTH	WEIGHT	RETAIL
PCLS2013GC	160cc Honda GC	7 seconds	24"	Up to 2.5"	360 lbs	\$1,499

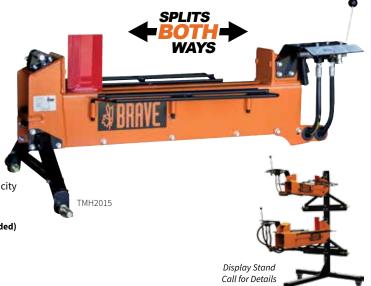






DUAL ACTION, 3-POINT TRACTOR MOUNT SPLITTER UP TO 20 TON SPLITTING FORCE

- Horizontal operation
- Splits on both the forward and reverse stroke to split twice as fast as traditional splitters
- Full size log table prevents logs from rolling off once split
- 6" (TMH1315) or 8" (TMH2015) carbon steel wedge has two tapered edges to allow easier splitting in both directions
- Clevis cylinder with 1.75" rod
- Attaches to Category 1 tractor, 3-point hitch
- 1.5 gallon (TMH1315) or 2.0 gallon (TMH2015) hydraulic capacity (cylinders & hoses)
- Uses tractor's hydraulics to operate the cylinder
- (hydraulic hoses connecting log splitter valve to tractor not included)
- Powder coat finish for added durability
- 43" x 34" x 20" (TMH1315)
- 46" x 34" x 22" (TMH2015)
- 2-year (consumer) / 1-year (commercial) limited warranty



ITEM #	SPLITTING FORCE	CYCLE TIME	MAXIMUM LOG LENGTH	CYLINDER SIZE	WEIGHT	RETAIL
TMH1315	Up to 13 Tons*	10 seconds @ 3 GPM	19"	3" X 18"	143 lbs	\$999
TMH2015	Up t0 20 Tons*	7 seconds @ 11 GPM	25"	4" X 24"	293 lbs	\$1,199

*Dependent on tractor's hydraulic pressure.

ITEM#	DESCRIPTION	RETAIL
TMH 10' HOSE	KIT 10' Hose Kit	\$119

WATER PUMPS

SEMI-TRASH AND TRASH

- Aluminum housing
- Durable cast iron impeller and diffuser for long life
- Trash pump can handle solid particles in suspension up to 1-1/8" diameter
- All models come with a basket strainer and hose adapters
- EPDM mechanical seal and inlet valve for longevity and reliability in dewatering applications
- Available in 2" and 3" models to fit common hose sizes (NPT inlet/outlet)
- Suitable for flood water removal, lawn and garden watering and pond filling





ITEM#	ENGINE	TYPE	MAX GPM	MAX PSI	PORT SIZE	WEIGHT	RETAIL
BRP160SP2	163cc Honda GX160	Semi-Trash	147	50	2" x 2" NPT	54 lbs	\$499
BRP160SP3	163cc Honda GX160	Semi-Trash	259	50	3" x 3" NPT	57 lbs	\$569
BRP200TP3	196cc Honda GX200	Trash	272	50	3" x 3" NPT	83 lbs	\$899

TRENCHER WALK-BEHIND

- Simplified operator controls make the trencher more user-friendly and less intimidating
- Trench anywhere with narrow design that allows you to get close to walls and fences
- A ratchet mechanism on the wheels helps prevent the machine from pulling away from the trenching direction
- Built-in lift handles make transport easy
- Tapered roller bearings and double-row ball bearings for trouble-free service
- Carbide tipped shark teeth chain
- Powder coated steel construction
- Optional trencher carrier available (see below)
- 60" x 24" x 41"



ITEM#	ENGINE	TRENCH DEPTH	TRENCH WIDTH	MAX CHAIN SPEED	WEIGHT	RETAIL
BRPT	160 cc Honda GX	18"	3"	180' per minute	230 lbs	\$2.735

ITEM#	DESCRIPTION	RETAIL
BRTC2	Trencher Carrier	\$367









GET READY TO TACKLE DIRT AND GRIME WITH EASE – PRESSURE WASHERS BUILT FOR THE HOMEOWNER

With Brave's large line-up of cold water pressure washers, you'll find a model to fit your needs.

All units are electric or Honda-powered for performance and reliability.

Hot water/steam models also available – see page 14.





BRAVE

Pressure Washer Features:

- Gas or electric powered
- Color-coded, quick-connect nozzles make nozzle changes easy
- Powder coated steel carts
- Clean houses/buildings, driveways, sidewalks, vehicles, decks, boats, tractors, equipment and more

BRAVEPRO

Pressure Washer Upgrades:

- Honda GX commercial engines
- Additional nozzle sizes

placement/HP el Capacity v Oil Shutdown mp Model w (GPM) t Type uge Steel mensions	\$600 120-Volt Electric* (15 Amp) 1.5 HP N/A N/A Comet BXD 1.5 1700 2-Wheel Cart 12	BR2528HCO \$500 Honda GC160 160 cc 0.5 gallon N/A Comet VRX 2.5 2800 2-Wheel Cart 12	BR2530HCO \$580 Honda GC190 187 cc 0.5 gallon N/A Comet AXD 2.5 3000 2-Wheel Cart	BRP2530HCA \$900 Honda GX160 163 cc .825 gallon Standard Cat 4DNX 2.5 3000	## BRP3033HCA \$1,100 Honda GX270 270 cc 1.4 gallons Standard Cat 4SPX 3.0 3300	BRP3540HCA \$1,450 Honda GX390 389 cc 1.6 gallons Standard Cat 66DX 3.5 4000	\$1,300 Honda GX340 389 cc 1.6 gallons Standard AR 4.25
placement/HP el Capacity v Oil Shutdown np Model w (GPM) t Type	120-Volt Electric* (15 Amp) 1.5 HP N/A N/A Comet BXD 1.5 1700 2-Wheel Cart	Honda GC160 160 cc 0.5 gallon N/A Comet VRX 2.5 2800 2-Wheel Cart	Honda GC190 187 cc 0.5 gallon N/A Comet AXD 2.5 3000	Honda GX160 163 cc .825 gallon Standard Cat 4DNX 2.5 3000	Honda GX270 270 cc 1.4 gallons Standard Cat 4SPX 3.0	Honda GX390 389 cc 1.6 gallons Standard Cat 66DX 3.5	Honda GX340 389 cc 1.6 gallons Standard AR
placement/HP el Capacity v Oil Shutdown np Model w (GPM) t Type	Electric* (15 Amp) 1.5 HP N/A N/A Comet BXD 1.5 1700 2-Wheel Cart 12	160 cc 0.5 gallon N/A Comet VRX 2.5 2800 2-Wheel Cart	187 cc 0.5 gallon N/A Comet AXD 2.5 3000	163 cc .825 gallon Standard Cat 4DNX 2.5 3000	270 cc 1.4 gallons Standard Cat 4SPX 3.0	389 cc 1.6 gallons Standard Cat 66DX 3.5	389 cc 1.6 gallons Standard AR
ol Capacity of Oil Shutdown Inp Model w (GPM) t Type uge Steel	N/A N/A Comet BXD 1.5 1700 2-Wheel Cart 12	0.5 gallon N/A Comet VRX 2.5 2800 2-Wheel Cart	0.5 gallon N/A Comet AXD 2.5 3000	.825 gallon Standard Cat 4DNX 2.5 3000	1.4 gallons Standard Cat 4SPX 3.0	1.6 gallons Standard Cat 66DX 3.5	1.6 gallons Standard AR
v Oil Shutdown np Model w (GPM) t Type uge Steel	N/A Comet BXD 1.5 1700 2-Wheel Cart 12	N/A Comet VRX 2.5 2800 2-Wheel Cart	N/A Comet AXD 2.5 3000	Standard Cat 4DNX 2.5 3000	Standard Cat 4SPX 3.0	Standard Cat 66DX 3.5	Standard AR
np Model w (GPM) t Type uge Steel	Comet BXD 1.5 1700 2-Wheel Cart 12	Comet VRX 2.5 2800 2-Wheel Cart	Comet AXD 2.5 3000	Cat 4DNX 2.5 3000	Cat 4SPX 3.0	Cat 66DX 3.5	AR
t Type uge Steel	1.5 1700 2-Wheel Cart 12	2.5 2800 2-Wheel Cart	2.5 3000	2.5 3000	3.0	3.5	
t Type Ige Steel	1700 2-Wheel Cart 12	2800 2-Wheel Cart	3000	3000			4.25
t Type ige Steel	2-Wheel Cart	2-Wheel Cart			3300	4000	
ige Steel	12		2-Wheel Cart	2-Wheel Cart			3000
		12			2-Wheel Cart	2-Wheel Cart	2-Wheel Car
nensions			12	12	12	12	12
	34" x 21" x 38"	34" x 21" x 38"	34" x 21" x 38"	34" x 21" x 38"	34" x 21" x 38"	34" x 21" x 38"	34" x 21" x 3
chine Weight	95 lbs	77 lbs	83 lbs	96 lbs	123 lbs	147 lbs	150 lbs
ay Gun	Front Entry, 3' Lance	Rear Entry, 3' Lance	Rear Entry, 3' Lance	Rear Entry, 3' Lance	Rear Entry, 3' Lance	Rear Entry, 3' Lance	Rear Entry, 3' Lance
zzle Type	Quick- Connect	Quick- Connect	Quick- Connect	Quick- Connect	Quick- Connect	Quick- Connect	Quick- Connect
zzle Size	2.0	3.0	3.0	3.0	3.0	3.5	5.0
zle Degree	15°, Soap	25°, Soap	25°, Soap	0°, 15°, 25°, 40°, Soap	0°, 15°, 25°, 40°, Soap	0°, 15°, 25°, 40°, Soap	0°, 15°, 40°, Soap
se	3/8" x 25' Non-marking	3/8" x 25' Non-marking	3/8" x 25' Non-marking	3/8" x 50' Non-marking	3/8" x 50' Non-marking	3/8" x 50' Non-marking	3/8" x 50' Non-markin
kimum Inlet Temp	140° F	140° F	140° F	140° F	140° F	140° F	140° F
kimum Outlet Temp	140° F	140° F	140° F	140° F	140° F	140° F	140° F
ustable Pressure	Yes	Yes	Yes	Yes	Yes	Yes	Yes
emical Injector	Yes	Yes	Yes	Yes	Yes	Yes	Yes
rmal Protector	Yes	Yes	Yes	Yes	Yes	Yes	Yes
aal Siza	10" pneumatic	10" pneumatic	10" pneumatic	10" pneumatic	10" pneumatic	10" pneumatic	13" no flat
kii us en	mum Inlet Temp mum Outlet Temp stable Pressure nical Injector	3/8" x 25' Non-marking mum Inlet Temp 140° F mum Outlet Temp 140° F stable Pressure Yes nical Injector Yes mal Protector Yes 10"	3/8" x 25' Non-marking Non-marking	3/8" x 25' 3/8" x 25' Non-marking Non-marking Non-marking	3/8" x 25' Non-marking Non-marking Non-marking Non-marking Non-marking Non-marking	3/8" x 25' Non-marking Non-m	3/8" x 25' 3/8" x 25' Non-marking No

*Requires 36' GFCI power cord







HOT WATER PRESSURE WASHERS

ELECTRIC OR GAS

- Clean houses/buildings, driveways, sidewalks, vehicles, decks, boats, tractors, equipment and more
- Steam capabilities allow for the removal of tough grease and grime
- Burner with thermostat control for temperatures up to 250° and reliable performance
- Maximum inlet water temperature of 140°F / maximum outlet water temperature of 250° F
- Chemical injection system allows for the use of cleaners and other chemicals designed for pressure washers through siphoning tube
- Color-coded, quick-connect nozzles make nozzle changes easy (comes standard with 0°, 15°, 25°, 40°, soap and steam)
- Industrial rear-entry spray gun has 3' lance for better control and reach
- 3/8" x 50' non-marking hose
- Adjustable pressure
- Large, pneumatic tires make for smoother transport
- Standard with parking brakes (BRP4030HCA only)
- Powder coated, 10-gauge steel frame
- 2-year (consumer) / 1-year (commercial) limited warranty



ITEM #	ENGINE	PUMP	GPM	NOZZLE SIZE	WEIGHT	RETAIL
BRP1520ECA	2.0 HP 115-Volt (20 Amp)	Cat 4DX	1.5	2.0	385 lbs	\$2,400
BRP4030HCA	389 cc Honda GX390	CAT 66DX	4.0	4.5 (3.5 Steam)	557 lbs	\$4,000

PRESSURE WASHER NOZZLES

ITEM#	DESCRIPTION	RETAIL
9000020Q.DOS	0° – #2.0 Nozzle Size (Red)	\$8
9000030Q.DOS	0° – #3.0 Nozzle Size (Red)	\$8
9000035Q.DOS	0° – #3.5 Nozzle Size (Red)	\$8
782122.DOS	0° – #4.5 Nozzle Size (Red)	\$8
915020Q.DOS	15° – #2.0 Nozzle Size (Yellow)	\$8
915030Q.DOS	15° – #3.0 Nozzle Size (Yellow)	\$8
778945.DOS	15° – #3.5 Nozzle Size (Yellow)	\$8
782120.DOS	15° – #4.5 Nozzle Size (Yellow)	\$8
925020Q.DOS	25° – #2.0 Nozzle Size (Green)	\$8
925030Q.DOS	25° – #3.0 Nozzle Size (Green)	\$8
925035Q.DOS	25° – #3.5 Nozzle Size (Green)	\$8
777844.DOS	25° – #4.5 Nozzle Size (Green)	\$8
940020Q.DOS	40° – #2.0 Nozzle Size (White)	\$8
940030Q.DOS	40° – #3.0 Nozzle Size (White)	\$8
940035Q.DOS	40° – #3.5 Nozzle Size (White)	\$8
778737.DOS	40° – #4.5 Nozzle Size (White)	\$8
778949.DOS	65° – #4.0 Nozzle Size	\$7
NYR36K30.DOS	Turbo Nozzle* – #3.0 Nozzle Size	\$99
778150.DOS	2-Pack: 15° & 65° – #2.0 Nozzle Size	\$10
38530.DOS	2-Pack: 25° & 65° – #3.0 Nozzle Size	\$10
778197.DOS	5-Pack: 0°, 15°, 25° 40° & Soap – #2.0 Nozzle Size	\$32
38531.DOS	5-Pack: 0°, 15°, 25° 40° & Soap – #3.0 Nozzle Size	\$32
38532.DOS	5-Pack: 0°, 15°, 25° 40° & Soap – #3.5 Nozzle Size	\$32

*Not recommended for use on wood or painted surfaces.

PRESSURE WASHER HOSES & HOSE ACCESSORIES

ITEM #	DESCRIPTION	RETAIL
38524.DOS	Non-Marking Hose, 25'	\$60
38525.DOS	Non-Marking Hose, 50'	\$100
780841.DOS	Black Pressure Hose, 25'	\$31
DHR50100D.DO:	S Hose Reel (for up to 3/8" x 100' hose)	\$119

PRESSURE WASHER SPRAY GUNS/LANCES/WANDS

ITEM#	DESCRIPTION	RETAIL
38526.DOS	Spray Gun, M22 Coupler Out / M22-M Coupler In	\$26
38527.DOS	Gun/Lance Combo, M22 Coupler Out / 3/8" NPT-M In	\$35
779165.DOS	Gun/Lance Combo, 22mm Coupler Out / 3/8" QC In	\$50
791309.DOS	Chrome Lance, 18.5", 15° Bend	\$19
791278.DOS	Chrome Lance, 18.5", 15° Bend with Insulated Coupler	\$22
DCLTG24.DOS	Telescoping Wand, 24' Fiberglass	\$150
DCLTG24A4.DOS	Telescoping Wand, 24' Aluminum	\$200
ND20015.DOS	Telescoping Wand Belt	\$30

PRESSURE WASHER COUPLERS/NIPPLES/FILTERS/O-RINGS

ITEM#	DESCRIPTION	RETAIL
778236.DOS	Brass Coupler, 22 mm with Female NPT	\$8
22321.DOS	Brass Nipple with Male NPT	\$5
35169.DOS	Inlet Filter, 1/2" NPT-M	\$26
38596.DOS	Inlet Filter, 3/8" NPT-M	\$26
N100040.DOS	O-Ring Kit	\$9
D10052.DOS	Pipe Nipple, 3/8" Union	\$5
777915.DOS	Quick Coupler, 3/8" with Female Inlet	\$5
777913.DOS	Quick Coupler, 3/8" with Male Inlet	\$5
777914.DOS	Quick Coupler, Brass with Female NPT	\$8
780455.DOS	Quick Coupler, Brass with Male NPT	\$8
D10037.DOS	Quick Coupler, 22 mm	\$8
221008.DOS	Quick Coupler, 22 mm with Male Fitting	\$8
D10010.DOS	Quick Coupler, Brass	\$10
777904.DOS	Quick Coupler, Brass with Female NPT	\$8
791274.DOS	Quick Coupler, Brass with Female NPT, Insulated	\$11

PRESSURE WASHER ATTACHMENTS & ACCESSORIES

ITEM #	DESCRIPTION	RETAIL
D20011.DOS	Gutter Cleaner, 12"	\$20
791691.DOS	Inline Mag Flowswitch, 3/8" Female NPT, 12 GPM	\$66
DCFSCP20.DOS	Surface Cleaner, 20"	\$420
790561.DOS	Thermostat, 70° - 250° F with Control Knob	\$52
100868.DOS	Water Broom with 36" Lance	\$76







SURFACE CLEANER

EARTH AUGER

UNMATCHED DIGGING POWER

- One- or two- man operation models available
- Enclosed, spur gear design transmission
- All-metal automatic centrifugal clutch
- Bits sold separately



ITEM#	ENGINE	OPERATION	TYPE	RATIO	WEIGHT	RETAIL
BRP240HHD	35 cc Honda GX35	One-Man	1" Round	42.5:1	28 lbs	\$879
BRP330HHD	160 cc Honda GXV160	Two-Man	1-3/8" Hexagon	25:1	71 lbs	\$1,865
BRP343HHD	160 cc Honda GXV160	Two-Man	7/8" Square	25:1	71 lbs	\$1,865







AUGER BITS

ITEM #	DESCRIPTION	TYPE	DIAMETER	LENGTH	DRIVESHAFT CONNECTION	APPLICATIONS	RETAIL
BR10580	Auger Bit	Earth	2"	30"	1" Round	BRP240HHD	\$127
BR10581	Auger Bit	Earth	3"	30"	1" Round	BRP240HHD	\$129
BR10582	Auger Bit	Earth	4"	30"	1" Round	BRP240HHD	\$131
BR10583	Auger Bit	Earth	6"	30"	1" Round	BRP240HHD	\$139
BR10584	Auger Bit	Earth	8"	30"	1" Round	BRP240HHD	\$153
BR10585	Bit Extension	N/A	N/A	15"	1" Round	BRP240HHD	\$93
BR10586	Auger Bit	Earth	4"	36"	1.38" Hexagon	BRP330HHD	\$248
BR10587	Auger Bit	Earth	6"	36"	1.38" Hexagon	BRP330HHD	\$263
BR10588	Auger Bit	Earth	8"	36"	1.38" Hexagon	BRP330HHD	\$278
BR10590	Auger Bit	Earth	12"	36"	1.38" Hexagon	BRP330HHD	\$305
BR10591	Auger Bit	Earth	14"	36"	1.38" Hexagon	BRP330HHD	\$363
BR10592	Auger Bit	Earth	16"	36"	1.38" Hexagon	BRP330HHD	\$598
BR10593	Auger Bit	Planting	18"	30"	1.38" Hexagon	BRP330HHD	\$564
BR10594	Bit Extension	N/A	N/A	15"	1.38" Hexagon	BRP330HHD	\$105
BR10595	Auger Bit	Earth	4"	36"	0.88 Square	BRP343HHD	\$248
BR10596	Auger Bit	Earth	6"	36"	0.88 Square	BRP343HHD	\$263
BR10597	Auger Bit	Earth	8"	36"	0.88 Square	BRP343HHD	\$278
BR10598	Auger Bit	Earth	10"	36"	0.88 Square	BRP343HHD	\$289
BR10599	Auger Bit	Earth	12"	36"	0.88 Square	BRP343HHD	\$305
BR10600	Auger Bit	Earth	14"	36"	0.88 Square	BRP343HHD	\$363
BR10601	Auger Bit	Earth	16"	36"	0.88 Square	BRP343HHD	\$598
BR10602	Auger Bit	Planting	18"	36"	0.88 Square	BRP343HHD	\$564
BR10603	Bit Extension	N/A	N/A	15"	0.88 Square	BRP343HHD	\$105

AUGER BIT PARTS

ITEM #	DESCRIPTION	ТҮРЕ	DIAMETER	RETAIL
BR10604	Bit Blade	Earth	4"	\$10
BR10605	Bit Blade	Earth	6"	\$11
BR10606	Bit Blade	Earth	8"	\$12
BR10607	Bit Blade	Earth	10"	\$11
BR10608	Bit Blade	Earth	12"	\$19
BR10609	Bit Screw	Earth	N/A	\$16
BR10610	Bit Screw	Earth	N/A	\$5
BR10611	Bit Screw	Earth	2.5"	\$13
BR10612	Bit Tooth	Earth	2.5"	\$16

See next page for Auger Display Stands



AUGER DISPLAY STANDS

ITEM #	DESCRIPTION	RETAIL
999-350.BRA	One Person Auger Stand (for BRP240HHD)	\$120
999-351.BRA	Two Person Auger Stand (for BRP330HHD)	\$120
999-352.BRA	Two Person Auger Stand (for BRP343HHD)	\$120

SKID STEER PLATE DISPLAY INCLUDES 5 SKID STEER PLATES

- Universal fit to skid steers using standard universal quick attachments
- Weld to existing attachment
- Heavy-duty 5/16" steel construction
- 48" x 21-3/8" (W x H)
- Display and 5 plates included



ITEM #	DESCRIPTION	RETAIL
BR1053	Skid Steer Plate Display (Includes 5 Skid Steer Plates)	\$700

ACCESSORIES

ITEM#	DESCRIPTION	RETAIL
BR1050	Display Replenishment Skid Steer Plate (Each)	\$140

HYDRAULIC POWER PACKS

SAVE FUEL & MAINTENANCE

- Portable power to run power conveyors, augers, lifts, hydraulic motors and other implements
- Save money on fuel costs as well as hours and maintenance running your tractor
- One-way detent, one-way spring return valve
- 1/2" stainless steel inlet and outlet ports for quick disconnect
- Haldex single stage pump delivers constant flow and pressure without spikes
- Easy to transport with compact design and heavy-duty handlebars (optional wheel kits also available)
- Hydraulic fluid continually lubricates the system with no grease needed



ITEM #	ENGINE	PUMP GPM	PSI	TANK	WEIGHT	RETAIL
HBH13GC	160 cc Honda GC160	7	900	5.6 gallon	133 lbs	\$1,100
HBH13GX	163 cc Honda GX160	7	900	5.6 gallon	133 lbs	\$1,300
HBHXL13GX	270 cc Honda GX270	7	1500	10.3 gallons	185 lbs	\$1,600

ITEM#	DESCRIPTION	RETAIL
HBHW13	Wheel Kit (for HBH13GC and HBHXL13GX)	\$140
HBHXLW13	Wheel Kit (for HBHXL13GX)	\$140











a gne brand

BRUSH CHIPPERS
STUMP GRINDERS







COMPACT STUMP GRINDER TRANSPORT IN SUV, MINIVANS AND LARGER CAR TRUNKS

- Patented side discharge frame automatically removes cuttings out and away from the machine
- Narrow width of 23" to easily fit through a standard gate
- Clutch drive
- Handlebar folds over unit for transport and compact storage
- Leonardi™ M1® Blueshark™ teeth feature single tooth and bolt for fast tooth changes with no pockets or Allen wrenches
- Teeth can be rotated in three, 120° increments for a fresh cutting edge in seconds



ITEM#	ENGINE	CYCLONE AIR FILTER	ELECTRIC START	TOWABLE	WEIGHT	RETAIL
200-6HC	196cc Honda GX200	Yes	No	No	134 lbs	\$2,885

FULL-SIZE STUMP GRINDERS TOW-BEHIND OR SELF-PROPELLED

- Patented side discharge frame automatically removes cuttings out and away from the machine
- Widths of 32" or less to fit through a standard gate
- Direct belt drive (clutch on 691SP-20HE)
- Carbide-tipped Greenteeth® can be rotated in three, 120° increments for a fresh cutting edge in seconds
- Adjustable handlebar for optimum operator comfort and control
- Self-propelled model available (691SP-20HE)
- Towable with optional tow package (excludes 691SP-20HE)



ITEM #	ENGINE	CYCLONE AIR FILTER	ELECTRIC START	TOWABLE	WEIGHT	RETAIL
337-13HC	389cc Honda GX390	Yes	No	Yes	300 lbs	\$4,569
620-25KE	725cc Kohler	No	Yes	Yes	400 lbs	\$6,599
620-20HE	688cc Honda GX630	No	Yes	Yes	400 lbs	\$5,799
691SP-20HE	688cc Honda GX630	No	Yes	No*	500 lbs	\$7,999

*Self-Propelled

TOW PACKAGES

ITEM#	DESCRIPTION	RETAIL
337-357TP	Tow Package (for 337-13HC)	\$239
620-TP	Tow Package (for 620-25KE and 620-20HE)	\$239

STUMP GRINDER ACCESSORIES

ADDITIONAL OPTIONS AVAILABLE SEE CEI ON PAGES 52-58

ITEM#	DESCRIPTION	RETAIL
783557-3	Complete Replacement Tooth Set: Includes 8 Greenteeth® 500 Series Green Teeth (for 337-13HC)	\$56
783557-2	Complete Replacement Set: Includes 8 Greenteeth® 500 Series Green Teeth, Pockets and Bolts (for 337-13HC)	\$141
783558-3	Complete Replacement Tooth Set: Includes 8 Greenteeth® 700 Series Green Teeth (for 620-20HE, 620-20KE, 691SP-20HE)	\$72
783558-2	Complete Replacement Set: Includes 8 Greenteeth® 700 Series Green Teeth, Pockets and Bolts (for 620-20HE, 620-20KE, 691SP-20HE)	\$163
786403	Replacement Tooth Set: 3 Leonardi™ M1® Blueshark™ Teeth – Standard (for 200-6HC)	\$52
783557	Greenteeth® 500 Series Green Tooth (for 337-13HC (8 Required)	\$7
783558-700W	S Greenteeth® 700 Series Green Tooth (for 620-20HE, 620-20KE, 691SP-20HE (8 Required)	\$9
783554	Greenteeth® 500 Series Angled Pocket (for 337-13HC (4 Required)	\$8
783559	Greenteeth® 700 Series Angled Pocket (for 620-20HE, 620-25KE and 691SP-20HE (4 Required)	\$9
784165	Greenteeth® 500 Series Straight Pocket (for 337-13HC (4 Required)	\$8
784166	Greenteeth® 700 Series Straight Pocket (for 620-20HE, 620-25KE and 691SP-20HE (4 Required)	\$9
783555	LoPro Bolt , 1.75" (for 337-13HC, 620-20HE, 620-25KE and 691SP-20HE)	\$2.45





Mechanical Belt Tensioning System System allows for easy starts without the use of a centrifugal clutch

POWERED BY HONDA

Narrow Width Narrow width of just 32" to fit through a standard gate



Optional Tow Package

Item # 2964051

Brush Chipper Features:

- Double edge, reversible knife
- 4-way reversible bed knife (anvil) is 5.5" long x 3/16" thick for four fresh cutting edges in one
- Disc has a 21" diameter and is 0.5" thick
- Long-lasting Dodge greasable bearings are made in the USA
- · Towable behind lawn and garden tractor, ATV or UTV with optional tow package (NOT road towable)

• 15" tall tires

CAN TO SERVICE	
	0



4 CUTTING EDGES IN ONE

	AD
	330
its /	

		Brush Chipper
ITEM NUMBER		13-21T-13H
RETAIL		\$3,199
ENGINE	Model	Honda GX390
	Displacement	389 cc
	Fuel Capacity	1.6 gallons
DISC SYSTEM	Flywheel	3/4" Thick x 21" Diameter
	Disc RPM	2274 RPM
	Knives (Double Edge)	(1) 3/8" x 2-1/4" x 6-1/2"
	Belts	4 PowerRated Gates (3L)
	Ball Bearings, Shaft	1.5" Diameter, Dodge 4-Bolt Flange
	Bed Knife	4-Sided, 1/2" x 3"
FRAME	Dimensions	44" L (Closed) x 32" W 60" H
	Machine Weight	350 lbs
TRAILER	Axle	Straight
	Tires	15" Turf
	Tow Package	Optional (Item # 2964051)
		2-year Non-Commercial Warranty
WARRANTY		2-year Commercial Warranty on Weldments /

1-year Commercial Warranty on Hydraulic Motors, Valves and Pumps




AIR COMPRESSORS AIR HUB









LIGHT-DUTY

AIR COMPRESSOR

- Durable cast iron cylinder
- No belts or pulleys to replace
- Heavy-duty induction motor; powerful, long lasting and low maintenance
- Equipped with single hand operation, brass (no spark/rust) quick connect
- Includes quick set regulator, tool and tank pressure gauges



CP1580325

LIGHT-DUTY

AIR COMPRESSOR

- Fully enclosed panel protects pump and motor handle
- Integrated control panel with quick set regulator, tool and tank pressure gauge, 2 brass push-to-connect couplers (no spark/rust)
- Heavy-duty induction motor; powerful, long lasting and low maintenance
- 1/2" unregulated port; high pressure port, supports remote air technology



CSB1680521

ITEM#	POWER	TANK SIZE	MAX PSI	CFM @ 90 PSI	PUMP	DRIVE	OPERATING TOOL CAPACITY	WEIGHT	RETAIL
CP1580325	120V Electric	3 Gallon	135	3.8	Oil Lube	Direct	Framers: 2; Roofers: 2	57 lbs	\$199
CSB1680521	120V Electric	4.5 Gallon	150	5.1	Oil Free	Direct	Framers: 2; Roofers: 3	82 lbs	\$299

WHEELBARROW AIR COMPRESSORS

MEDIUM DUTY

- Twin "wheelbarrow" tank design: two, 4 gallon tanks
- Aluminum (CT5590816) or cast iron (CTA5590856 and DXCMTA1980854) twin cylinder pump



ITEM #	POWER	TANK SIZE	MAX PSI	CFM @ 90 PSI	PUMP	DRIVE	OPERATING TOOL CAPACITY	WEIGHT	RETAIL
DXCMTA1980854	120/240V Electric	8 Gallon	155	5.7	Oil Lube	Direct	Framers: 2-4; Roofers: 3-4	160 lbs	\$769
CT5590816	163cc Honda GX160	8 Gallon	130	8.9	Oil Lube	Belt	Framers: 2-3; Roofers: 3-4	151 lbs	\$999
CTA5590856	163cc Honda GX160	8 Gallon	155	9.9	Oil Lube	Belt	Framers: 4-7; Roofers: 6-8	168 lbs	\$999

PONTOON AIR COMPRESSOR

MEDIUM DUTY

- Two "pontoon" tank design: two, 2 gallon tanks
- Patented pump design has 2-piece cooling system
- Lowers operating temperatures
- Equipped with regulator, gauges, quick connect and cushioned handle grips
- Air throttle cylinder



ITEM #	POWER	TANK SIZE	MAX PSI	CFM @ 90 PSI	PUMP	DRIVE	OPERATING TOOL CAPACITY	WEIGHT	RETAIL
CTA5090412-50	187cc Honda GX190	4 Gallon	155	5.0	Oil Lube	Direct	Framers: 2-3; Roofers: 3-4	74 lbs	\$699

WHEELBARROW AIR COMPRESSORS

HEAVY DUTY

- Twin "wheelbarrow" tank design: two, 4.5 gallon tanks
- Super hi-flo 3- cylinder, single stage, cast iron pump
- H4X remote air hub included with easy on/off docking station
- Equipped with 1/2" unregulated high pressure port compatible with H4X Remote Air Hub system
- Air throttle cylinder
- Automotive style air cleaner
- Oil level sight glass
- Easily accessible oil fill and drain
- Transfers vibration to the ground
- Integrated control panel for added control and convenience includes: two quick connect air outlets, pressure regulator with large oversize knob, liquid filled tank and tool pressure gauges and pressure relief valve
- Shipped with synthetic oil for optimum performance and long life
- Two center mounted, turf tread, semi-pneumatic tires for greatest mobility
- Meets EPA and CARB emission requirements



ITEM #	POWER	TANK SIZE	MAX PSI	CFM @ 90 PSI	PUMP	DRIVE	OPERATING TOOL CAPACITY	WEIGHT	RETAIL
CTA9090980	270cc Honda GX270	9 Gallon	155	18.1	Oil Lube	Belt	Framers: 7-10; Roofers: 10-14	160 lbs	\$1,699
CTA9090980.ES	270cc Honda GX270	9 Gallon	155	18.1	Oil Lube	Belt	Framers: 7-10; Roofers: 10-14	151 lbs	\$1,899

CHOPPER AIR COMPRESSOR HEAVY DUTY

- Single "chopper" tank design: one 10 gallon tank
- Aluminum pump body with cast iron cylinders
- Pump and motor positioned so weight rests on tire and not handles
- H4X remote air hub included with easy on/off docking station
- Runs cooler, dissipates heat faster, lasts longer
- Extra large center tire for unparalleled maneuverability
- Oil filled tank pressure gauge for accuracy
- Air throttle cylinder
- Compact to fit through standard 30" door frame and low profile to fit under tonneau truck cover
- Includes one 1/2" unregulated quick connect, two 1/4" high flow regulated quick connects and H4X Remote Air Hub



ITEM #	POWER	TANK SIZE	MAX PSI	CFM @ 90 PSI	PUMP	DRIVE	OPERATING TOOL CAPACITY	WEIGHT	RETAIL
CWA5591016	163cc Honda GX160	10 Gallon	155	10.3	Oil Lube	Belt	Framers: 4-7;	168 lbs	\$1,199







TRUCK MOUNT AIR COMPRESSOR

HEAVY DUTY

- Uniquely designed metal belt guard improves compressor pump cooling by as much as 60° F over other belt guard designs
- Equipped with 1/2" unregulated high pressure porty compatible with H4X Remote Air Hub system
- Automatic unloader valve releases compressed air when the tank is at full capacity
- Truck mountable horizontal air receiver provides more air for longer run times on air tools
- Uniquely designed metal belt guard improves compressor pump cooling by as much as 60° F over other belt guard designs
- Meets EPA and CARB emission requirements
- ASME certified



ITEM #	POWER	TANK SIZE	MAX PSI	CFM @ 90 PSI	PUMP	DRIVE	WEIGHT	RETAIL
IH1393075	389cc Honda GX390	30 Gallon	175	24.0	Oil Lube	Belt	497 lbs	\$2,570
IH1195023	389cc Honda GX390	50 Gallon	175	17.9	Oil Lube	Belt	497 lbs	\$2,412

H4X REMOTE HUB

INCREASE PRODUCTION

- Installing the regulator at the end of your air hose allows the air flow to move unrestricted to your work point
- Tap directly into the tank with a 1/2" air hose and get the higher unregulated air pressure into your hands faster
- Allows you to run more nailers simultaneously
- Provides 4 times faster recovery time of pneumatic nailers



Additional Power

1/2" port available for connecting another H4X unit - doubling capacity and efficiency

Increased Port Capacity Two expansion ports included for additional regulators and added tool capacity

Easy Remote Mounting Dual hole mounting design for convenient and secure mounting to any surface

Remote Regulation

Includes two contractor grade high flow regulators with pressure gauges and 1/4" quick connects, allow for independent regulation of pneumatic nailers

Easy Connection
 Easily connected to 1/2" air hose to bring unrestricted air to the H4X™

 ITEM #
 DESCRIPTION
 RETAIL

 041-0099IC
 H4X Remote Hub
 \$100







NE

LOG SPLITTERS

VERTICAL/HORIZONTAL

- EZ lift hinge allows for a one-handed lift to vertical position
- Standard log dislodger helps eject any log that sticks to slide wedge and protects control valve and other hydraulic components
- Spring loaded vertical and horizontal rail locks
- High pressure hoses on both the pressure and return side
- Powder coat finish for optimum weather protection
- Heavy-duty steel fenders
- Heavy-duty crank down wheel jack for easy moving
- Heavy-duty 4-bolt trailer hubs for towing
- Heavy-duty 2 x 3 tube tongue
- 2" hitch coupler
- Fast Cycle model (BHVH2213GXF) speeds up your splitting by more than 25%
- Maximum towing speed of 35 mph (except BHVH3715GX)
- Maximum towing speed of 45 MPH on unpaved roads or 55 MPH on paved roads(BHVH3715GX only)
- Torsion axle model now available (BHVH2616GXT)



	ITEM#	ENGINE	SPLITTING FORCE	MAX LOG LENGTH	CYCLE TIME	HYDRAULIC TANK	PUMP	CYLINDER SIZE	WEIGHT	RETAIL
	BHVH2213GX	163cc Honda OHV	22 Tons	25"	12 Sec.	9.5 Gallon	11 GPM	4" x 24"	660 lbs	\$2,549
	BHVH2213GXF	270cc Honda OHV	20 Tons	25"	8 Sec.	9.5 Gallon	16 GPM	3.5" x 24"	690 lbs	\$3,099
	BHVH2616GX	270cc Honda OHV	26 Tons	25"	12 Sec.	9.5 Gallon	16 GPM	4.5" x 24"	700 lbs	\$2,999
EW	BHVH2616GXT	270cc Honda OHV	26 Tons	25"	12 Sec.	9.5 Gallon	16 GPM	4.5" x 24"	700 lbs	\$3,499
	BHVH2613GXD	270cc Honda OHV	26 Tons	25"	12 Sec.	9.5 Gallon	16 GPM	4.5" x 24"	700 lbs	\$3,399
	BHVH3715GX	270cc Honda OHV	37 Tons	24"	14 Sec.	12 Gallon	16 GPM	5" x 24"	725 lbs	\$4,699

DURO-GLIDE LOG SPLITTER

VERTICAL/HORIZONTAL

- Duro-Glide model features finished beam bolts which align the beam underneath utilizing 16 pads so you don't need to grease them – a great rental option
- EZ lift hinge allows for a one-handed lift to vertical position
- Standard log dislodger helps eject any log that sticks to slide wedge and protects control valve and other hydraulic components
- Spring loaded vertical and horizontal rail locks
- High pressure hoses on both the pressure and return side
- Powder coat finish for optimum weather protection
- Heavy-duty steel fenders
- Heavy-duty 4-bolt trailer hubs for towing
- Heavy-duty 2 x 3 tube tongue
- Heavy-duty crank down wheel jack for easy moving
- 2" hitch coupler



ITEM #	ENGINE	SPLITTING FORCE	MAX LOG LENGTH	CYCLE TIME	HYDRAULIC TANK	PUMP	CYLINDER SIZE	WEIGHT	RETAIL
BHVH2613GXD	270cc Honda OHV	26 Tons	25"	12 Sec.	9.5 Gallon	16 GPM	4.5" x 24"	700 lbs	\$3,399

VERTICAL/HORIZONTAL LOG SPLITTER ACCESSORIES

ITEM #	DESCRIPTION	RETAIL
BR021248	Engine Guard – Fits BHVH2213GX, BHVH2213GXF, BHVH2613GX, BHVH2613GXD	\$40
BR021186	Log Cradle (All Hardware Included)	\$150
BR021172-14	Log Dislodger (Replacement)	\$130
BR021175	4-Way Wedge* – Fits BHVH2213GX, BHVH2213GXF, BHVH2613GX	\$200
BR012104	Safety Flag Kit	\$60
GNE-1100-CVR	Universal Log Splitter Cover (Fits most 22-37 ton log splitters.) (See more details on page 47.)	\$90

^{*}Iron & Oak models manufactured in 2014 and earlier will require Item # BR021172-14 to use 4-Way Wedge.

LOG SPLITTERS

HORIZONTAL

- 9" high wedge for big jobs
- High pressure hoses on both the pressure and return side
- Powder coat finish for optimum weather protection
- Heavy-duty steel fenders (excludes BHPCLS1513GC)
- Heavy-duty 4-bolt trailer hubs for towing
- 2" hitch coupler
- Fast Cycle model (BHH3013GXF) speeds up your splitting by more than 25%



ITEM#	ENGINE	SPLITTING FORCE	MAX LOG LENGTH	CYCLE TIME	HYDRAULIC TANK	PUMP	CYLINDER SIZE	WEIGHT	RETAIL
BHPCLS1513GC	160 cc Honda GC160	15 Tons	19"	8 Sec.	2.25 Gallon	11 GPM	3.5" x 18"	240 lbs	\$1,499
BHH2013GX	163 cc Honda GX160	20 Tons	25"	12 Sec.	9.5 Gallon	11 GPM	4" x 24"	630 lbs	\$2,599
BHH3013GX	270 cc Honda GX270	30 Tons	25"	16 Sec.	9.5 Gallon	16 GPM	5" x 24"	650 lbs	\$3,049
BHH3013GXF	270 cc Honda GX270	20 Tons	25"	8 Sec.	9.5 Gallon	16 GPM	4" x 24"	650 lbs	\$3,099

HORIZONTAL LOG SPLITTER ACCESSORIES

ITEM#	DESCRIPTION	RETAIL
BR021270-KIT	4-Way Wedge – Fits BHH2013GX, BHH3013GX, BHH3013GXF	\$500
BR021186	Log Cradle (All Hardware Included) – Fits BHH2013GX, BHH3013GX, BHH3013GXF	\$150
BR012104	Safety Flag Kit	\$60
GNE-1100-CVR	Universal Log Splitter Cover (Fits most 22-37 ton log splitters.) (See more details on page 47.)	\$90

DUAL ACTION LOG SPLITTER HORIZONTAL

- Cultaria hath the few your and up
- \bullet Splits in both the forward and reverse stroke for a cycle time of just 7 seconds
- Convenient and easy to use control panel makes operation quick and easy
- Heavy-duty fenders protect tires from falling logs while splitting and road debris while towing
- Operator's manual tube provides easy, on-unit storage of important operating and safety instructions
- Powder coat finish for optimum weather protection
- Rigid axle



ITEM#	ENGINE	SPLITTING FORCE	MAX LOG LENGTH	CYCLE TIME	HYDRAULIC TANK	PUMP	CYLINDER SIZE	WEIGHT	RETAIL
BH2W2015GX	163 cc Honda GX160	20 Tons	24"	7 Sec.	12 Gallon	11 GPM	4" x 24"	607 lbs	\$2,699







DUAL ACTION LOG SPLITTER ACCESSORIES

ITEM#	DESCRIPTION	RETAIL
GNE-1100-CVR	Universal Log Splitter Cover (Fits most 22-37 ton log splitters.) (See more details on page 47.)	\$90

COMMERCIAL LOG SPLITTER HORIZONTAL

- Designed for high volume firewood processing
- 12" H x 20" W wedge
- 4-way wedge saves time and adjusts up or down hydraulically so you can adjust to different types of logs for an even split
- Ergonomic design for maximum efficiency while operating
- Factory tested major components and hydraulic tank
- Powder coat finish for optimum weather protection
- Comes standard with hydraulic fluid
- Highway rated 4.80 x 12 tires
- Optional log catcher kit (see accessories below)









ITEM#	ENGINE	SPLITTING FORCE	MAX LOG LENGTH	CYCLE TIME	HYDRAULIC TANK	PUMP	CYLINDER SIZE	WEIGHT	RETAIL
BHH4013GX30	389cc Honda	30 Tons	25"	12 Sec.	15 Gallon	22 GPM	5" x 24"	1,338 lbs	\$7,999

COMMERCIAL LOG SPLITTER ACCESSORIES

ITEM #	DESCRIPTION	RETAIL
BR021185	Log Catcher Kit	\$500
BR012104	Safety Flag Kit	\$60

TRACTOR MOUNT LOG SPLITTER HORIZONTAL

- Tractor mounted log splitter is designed for tough applications in horizontal, grounded and elevated positions
- 6" high carbon steel wedge
- Powder coat finish for optimum weather protection
- Fits Category 1, 2 and 3 tractor hitches
- 3-position valve with auto return



ITEM #	SPLITTING FORCE	MAX LOG LENGTH	CYLINDER SIZE	WEIGHT	RETAIL
TMH13HYD	*Up to 20 Tons	25"	4" x 24"	393 lbs	\$1,399

*Dependent on tractor's hydraulic pressure

TRACTOR MOUNT LOG SPLITTER ACCESSORIES

ITEM #	DESCRIPTION	RETAIL
TMH 10' HOSE KIT	10' Hose Kit	\$119
BR021270-KIT	4-Way Wedge	\$500
BR021186	Log Cradle (All Hardware Included)	\$150
BR026003SA	PTO Kit	\$1,000



A GNE BRAND

BLOWER BUGGY
BROADCAST SPREADER
HOOKER AERATOR
LEAF BLADE PLOW
TINE RAKE DETHATCHER
TRANSPORTER
ZERO TURN SPRAYER









TINE RAKE DETHATCHER

THE ULTIMATE SPRING CLEAN-UP TOOL

 Use the tine rake dethatcher throughout the growing season as a tool to control thatch accumulation and reduce the chance of turf disease

- Seasonal uses:
- **Spring** Use for first mowing to remove thatch, embedded leaves and debris
- **Summer** Use to surface aerate the soil promoting root development and thicker turfgrass
- Use to rake in seed and accelerate germination
- Available with (473 Series) or without (471 Series) JRCO mount bar package



FLEXIBLE TINES ALLOW ZERO-TURN CAPABILITY

WITHOUT DAMAGING TURFGRASS

SERIES	DESCRIPTION	MOUNT BAR	WEIGHT	RETAIL
473	36" Width, Front-Mount	Included*	76 lbs	\$567
471	36" Width, Front-Mount	Sold Separately**	62 lbs	\$467
473	46" Width, Front-Mount	Included*	84 lbs	\$567
471	46" Width, Front-Mount	Sold Separately**	70 lbs	\$467
473	60" Width, Front-Mount	Included*	98 lbs	\$629
471	60" Width, Front-Mount	Sold Separately**	84 lbs	\$529
473	60" Width, 3" Heavy-Duty Wheels	Included*	100 lbs	\$692
471	60" Width, 3" Heavy-Duty Wheels	Sold Separately**	86 lbs	\$592

^{*}Please provide mower brand, model & deck size when ordering.

BROADCAST SPREADER ELECTRIC

- Ideal for spreading all types of granular and pelletized fertilizer, seed and ice-melting pellets
- Polyethylene hopper
- Electronic speed control accurately maintains spread pattern widths from 5-24 feet
- Made of corrosion-resistant materials, stainless steel and engineered plastics
- Heavy-duty, sealed, direct drive, 12-Volt electric motor
- Sealed, quick-disconnect electrical cables are included for hook-up
- Models 503/504 attach to JRCO mount bar with four clevis pins; JRCO mount bar package sold separately (see page 33)
- Optional side deflector available (Item # 7053)
- Optional stainless steel screen available (Item # 8436)
- Optional receiver hitch mounts (1-1/4" and 2") adaptor available for 504U



ITEM#	DESCRIPTION	CAPACITY	WEIGHT	RETAIL
503	Foot Control for Mid-Mount Zero Turn Mowers	2.2 cu ft / 120 pounds	76 lbs	\$1,081
504	Push-Pull Cable Control for Walk-Behind, Out-Front and Stand-on Mowers	2.2 cu ft / 120 pounds	62 lbs	\$1,081
504U	Push-Pull Cable Control for Utility Vehicles	2.2 cu ft / 120 pounds	84 lbs	\$1,081

ITEM#	DESCRIPTION	RETAIL
7053	Side Deflector Kit	\$112
8436	Stainless Steel Screen	\$76.50

^{**}Front-mount attachments use the same JRCO mount bar.

HOOKER™ AERATOR FRONT MOUNT

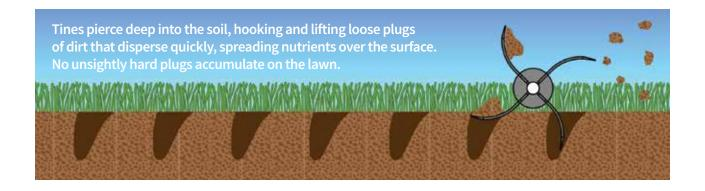
- Six tine rotors
- Punctures up to six holes per sq ft
- Holes approximately 1/2" wide x 1-1/4" long and up to 3" deep
- Casters swivel allowing turning while aerating
- Six floating rotor heads independently lift over tree roots and rocks while the other heads continue to aerate
- Quickly attaches to JRCO mount bar with two clevis pins
- Electric actuator lifts the heads for transport
- JRCO mount bar package sold separately (see page 33)



SERIES	DESCRIPTION	AERATION WIDTH	MOUNT BAR	WEIGHT	RETAIL
751	38" Width, Front-Mount	66,000 sq ft/hour (at 5 mph)	Sold Separately	198 lbs	\$2,244

ACCESSORIES


ITEM #	DESCRIPTION	RETAIL
15W	Deckless Aerator Mount for Walker Mower	\$367



HOOKER™ AERATOR

TOW-BEHIND

- Six floating rotor heads independently lift over tree roots and rocks while the other heads continue to aerate
- Punctures up to six holes per sq ft
- Holes approximately 1/2" wide x 1-1/4" long and up to 3" deep
- Comes complete with a two-point hitch, rigid frame and swiveling caster wheels that allow the aerator to track directly behind the tow vehicle
- Quickly attaches to JRCO hitch with two clevis pins
- Electric actuator lifts the heads for transport
- Model 753 has 6 tine rotors and is ideal for compact zero turn mowers
- Model 755 has 10 tine rotors and is ideal for utility vehicles, compact tractors and mowers



SERIES	DESCRIPTION	AERATION WIDTH	WEIGHT	RETAIL
753	38" Width, Tow-Behind (includes Hitch)	66,000 sq ft/hour (at 5 mph)	210 lbs	\$2,325
755	60" Width, Tow-Behind (includes Hitch)	105,000 sq ft/hour (at 5 mph)	270 lbs	\$3,835

LEAF BLADE PLOW

QUICKLY MOVES PILES OF LEAVES

- 55" wide plow for moving large piles of leaves
- Uses the mower's power to quickly move piles of leaves
- One-piece galvanized steel blade has supports at the top, center and bottom for durability
- Leaf blade rides on two adjustable caster wheels
- Flat 4-1/2" long stainless spring steel tines allow the plow to push leaves on uneven surfaces without damaging turfgrass
- Leaf blade may be folded up over the deck of many mowers to reduce space on the trailer
- Quickly attaches to JRCO mount bar with two clevis pins;
 JRCO mount bar package sold separately (see page 33)

SAVE TIME & LABOR ON FALL CLEAN-UP

Galvanized Steel Blade


The 55" steel blade incorporates hemmed edge stiffeners and a folded top support



Steel tines allow the plow to push leaves on uneven surfaces

Supports

Top and center supports strengthen the Leaf Blade Plow



- Caster Wheels Swiveling caster guide wheels support the Leaf Blade Plow

The Leaf Blade Plow attaches to the JRCO mount system with just two clevis pins and can be folded up over the deck of many mowers to reduce space on a trailer

SERIESDESCRIPTIONWEIGHTRETAIL480Leaf Blade Plow70 lbs\$464

BLOWER BUGGY CARRIER

FOR WALK-BEHIND BLOWERS

- Designed to hold walk-behind blowers on the front of zero-turn and riding mowers
- Moves yard debris with speed and ease while riding on the buggy's heavy-duty tubular steel frame
- Buggy adjusts to fit most walk-behind blowers
- Blower secures to buggy with three straps
- One person can quickly load or unload
- Two front caster wheels provide easy maneuverability and are low profile for optimum operation
- Quickly attaches to JRCO mount bar with two clevis pins;
 JRCO mount bar package sold separately (see page 33)



SERIESDESCRIPTIONWEIGHTRETAIL601Blower Buggy Carrier75 lbs\$520

2 GREAT NORTHERN EQUIPMENT ■ (800) 822-0295 ■ GNEDI.COM ■ SALES@GNEDI.COM

TRANSPORTER USE YOUR MOWER AS A POWERED WHEELBARROW

- Uses the mower's power to transport landscape materials, grass or leaf clippings, lawn debris or landscape equipment
- Tray can be positioned for maximum visibility and easy dumping
- Great for storing a grasscatcher when trailering the mower
- 20" W x 30" L x 3" H tray
- JRCO mount bar package (see below) and tub (see right) sold separately







EASY TO USE & VERSATILE TO USE



SERIES	DESCRIPTION	WEIGHT	RETAIL
490	Transporter Tray	38 lbs	\$202

TRANSPORTER ACCESSORIES

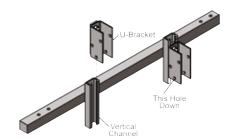
ITEM#	DESCRIPTION	RETAIL
6075	56 Gallon Tub (7.5 cu ft capacity)	\$135
490HDK	Heat Deflector Kit	\$23.50

ZERO-TURN SPRAYER 30 GALLON CAPACITY

- 30 gallon poly tank
- Uses a high capacity UDOR® diaphragm pump driven by a Briggs & Stratton® 127cc commercial 550 Series engine to provide power for all day spraying
- Ultra low drift Turbo Teejet® spray tips minimize spray drift
- Check valve nozzle bodies prevent drips when not spraying
- Hydraulic agitator keeps chemicals mixed and fresh in the tank
- Spray gun with 10' hose allows for spot or shrub spraying
- Compact, rigid frame with pneumatic swivel wheels and rigid two-point hitch prevents jackknifing when backing up
- Three section break-away boom folds to 5, 8 and 11 foot widths with individual control valves
- Rear hitch bracket included
- Quickly disconnect only 4 clevis pins remove the sprayer and controls



SERIES	DESCRIPTION	WEIGHT	RETAIL
800	Zero-Turn Sprayer	150 lbs	\$3,400



JRCO MOUNT BAR PACKAGE

ITEM#	DESCRIPTION	RETAIL
MOUNT	JRCO Mount Bar Package (Required for all front mount attachments. One mount bar needed per mower make/model. includes all hardware and brackets for specific mower model.)	\$116





KINDLING SPLITTER







KINDLING CRACKER®

THE SAFEST WAY TO CUT KINDLING

- Splits wood with less force than a standard axe
- No moving blade passing by your hands
- Pre-sharpened blade
- Patented design made of high-quality cast iron in Australia
- Bolt holes for permanent mounting
- · See it in action at gnedi.com/kc





ITEM #	INNER DIAMETER	HEIGHT	WEIGHT	RETAIL
BR1000	6.5"	12"	10 lbs	\$100








How Does it Work?

Place a piece of firewood inside the iron safety ring and strike with a blunt instrument such as a hammer, mallet or even another piece of wood. This drive the wood down onto the splitting wedge for a quick, easy split.

PERFECT KINDLING FOR

Fireplaces, campfires, pizza ovens, wood stoves, saunas, barbecues, smokers and more!





A GNE BRAND

AERATORS

EDGERS

PLOWS

SPRINKLERS

TILLERS

TRIMMERS







HYDRO-TILLERS

WITH COUNTER-ROTATING TINES

- Commercial grade
- Hydrostatic drive
- Serviceable, chain drive transmission
- Transmission enclosed in double welded case; extra metal shield keeps wires and vines out
- Adjust tilling speed for soil conditions and tilling depth
- Adjust tilling depth gauge
- Counter rotating tines give maximum tiling depth in a single pass



ITEM #	ENGINE	TINES	TINE SPEED	TILLING WIDTH	WEIGHT	RETAIL
RMHGU65BVG	205cc Briggs & Stratton Vanguard™	Counter Rotating, Bolt-On Slasher Tines	78 RPM	21"	245 lbs	\$2,784
RMHGU55H	163cc Honda GX160	Counter Rotating, Bolt-On Slasher Tines	78 RPM	21"	285 lbs	\$2,887
RMHGU8H	270cc Honda GX240	Counter Rotating, Bolt-On Slasher Tines	78 RPM	21"	300 lbs	\$3,500







PLOW HOSS

PLOWS LIKE A MULE, WITHOUT THE KICK

- 205cc Briggs & Stratton engine
- 6:1 gear reduction
- 1", 14 gauge tubular steel handles
- 6-12 Super Sure Grip tractor lug
- Includes 7" turn-shovel, 12" sweep and 8" furrower
- Furrower makes rows, turn shovel builds up rows and sweep removes weeds
- 77" L X 26" W X 44" H



ITEM #	ENGINE	GEAR REDUCTION	WEIGHT	RETAIL
PH50B	127 cc Briggs & Stratton 550 Series	6:1	245 lbs	\$1,340



TILLERS DESIGNED FOR THE HOMEOWNER – BUT BUILT FOR THE PROFESSIONAL

With Maxim's consumer tiller line you don't have to be a professional to own garden equipment that works and lasts. Knowing that all soil conditions and all gardeners are not alike, Maxim manufactures its tillers with options and the flexibility of a multitude of accessories.



















		MINI	MID-TINE	MID-TINE	MID-TINE	HEAVY-DUTY
ITEM NUMBER		M30NB	MS50NB	MS50B	GM50B	MT50B
RETAIL		\$716	\$747	\$825	\$907	\$918
ENGINE	Model	Briggs & Stratton 550 Series	Briggs & Stratton 550 Series	Briggs & Stratton 750 Series	Briggs & Stratton 750 Series	Briggs & Stratton 750 Series
	Displacement	127 cc	127 cc	163 cc	163 cc	163 cc
	Fuel Capacity	0.25 gallons	0.25 gallons	0.80 gallons	0.80 gallons	0.80 gallons
TILLING	Tines	Heat-Treated, Bolt-On Bolo Tines	Heat-Treated, Welded Slasher Tines	Heat-Treated, Welded Slasher Tines	Heat-Treated, Bolt-On Slasher Tines	Heat-Treated, Bolt-On Slasher Tines
	Tine Speed	150 RPM	78 RPM	78 RPM	78 RPM	72 RPM
	Tilling Width	13" or 19"	14" or 26"	14" or 26"	14" or 26"	14" or 26"
	Tilling Depth	Up to 8"	Up to 10"	Up to 10"	12"	
	Drag Bar	Yes	Yes	Yes	Yes	Yes
	Hitch	Stamped	Stamped	Stamped	Stamped	Precision Cast
TRANSMISSION	Туре	Chain Drive				
HANDLES	Construction	1", 14 -gauge tubular steel				
FRAME	Dimensions	51" L x 23" W x 36" H	55" L x 26" W x 40" H	55" L x 26" W x 36" H	55" L x 26" W x 36" H	57" L x 24" W x 39" H
	Machine Weight	130 lbs	130 lbs	135 lbs	135 lbs	140 lbs
TIRES	Туре	8 x 1.75 (for transport only)	8 x 1.75 (for transport only)	10 x 1.75 (for transport only)	10 x 1.75 (for transport only)	10 x 1.75 (for transport only)
		2-year Non-Commercial Warranty	2-year Non-Commercial Warranty	2-year Non-Commercial Warranty	2-year Non-Commercial Warranty	2-year Non-Commercial Warranty
WARRANTY		2-year Commercial Warranty on Weldments / 1-year Commercial Warranty on Gearcase				









TILLERS DESIGNED FOR THE RENTAL INDUSTRY – WITHSTANDING HEAVY USE AND TRANSPORTATION BRUISES

Tillers in the rental industry must be able to withstand heavy use, rough handling and transportation bruises, yet still rent tomorrow. These beefy tillers combine ease of operation and maintenance with an extra sturdy design to make a tiller worthy of the Maxim name.











			- 9	- (7 9
		COMPACT	COMPACT	HEAVY-DUTY	HEAVY-DUTY	HEAVY-DUTY
ITEM NUMBER		RM30NB	RM4H	RMT50B	RMT65BVG	RMT55H
RETAIL		\$856	\$1,290	\$1,072	\$1,200	\$1,425
ENGINE	Model	Briggs & Stratton 550 Series	Honda GX120	Briggs & Stratton 750 Series	Briggs & Stratton Vanguard™	Honda GX160
	Displacement	127 cc	118 cc	163 cc	205 cc	163 cc
	Fuel Capacity	0.25 gallons	0.53 gallons	0.80 gallons	0.83 gallons	0.83 gallons
TILLING	Tines	Heat-Treated, Bolt-On Bolo Tines	Heat-Treated, Bolt-On Bolo Tines	Heavy-Duty, Bolt-On Slasher Tines	Heavy-Duty, Bolt-On Slasher Tines	Heavy-Duty, Bolt-On Slasher Tines
	Tine Speed	150 RPM	150 RPM	72 RPM	72 RPM	72 RPM
	Tilling Width	13" or 19"	13" or 19"	14" or 26"	14" or 26"	14" or 26"
	Tilling Depth	Up to 8"	Up to 8"	Up to 10"	Up to 10"	Up to 10"
	Drag Bar	Yes	Yes	Yes	Yes	Yes
	Hitch	Stamped	Stamped	Precision Cast	Precision Cast	Precision Cast
TRANSMISSION	Туре	Chain Drive	Chain Drive	Chain Drive	Chain Drive	Chain Drive
HANDLES	Construction	1", 14 -gauge tubular steel	1", 14 -gauge tubular steel	1", 12-gauge tubular steel	1", 12-gauge tubular steel	1", 12-gauge tubular steel
FRAME	Dimensions	55" L x 23" W x 36" H	55" L x 23" W x 36" H	61" L x 24" W x 39" H	61" L x 24" W x 39" H	61" L x 24" W x 39" H
	Machine Weight	95 lbs	110 lbs	140 lbs	146 lbs	147 lbs
TIRES	Туре	8 x 1.75 (for transport only)	10 x 1.75 (for transport only)	10 x 1.75 (for transport only)	10 x 1.75 (for transport only)	10 x 1.75 (for transport only)
		2-year Non-Commercial Warranty 2-year Commercial Warran-	2-year Non-Commercial Warranty 2-year Commercial Warran-	2-year Non-Commercial Warranty 2-year Commercial Warran-	2-year Non-Commercial Warranty 2-year Commercial Warran-	2-year Non-Commercial Warranty 2-year Commercial Warran-
WARRANTY		ty on Weldments / 1-year Commercial Warranty on Gearcase	ty on Weldments / 1-year Commercial Warranty on Gearcase	ty on Weldments / 1-year Commercial Warranty on Gearcase	ty on Weldments / 1-year Commercial Warranty on Gearcase	ty on Weldments / 1-year Commercial Warranty on Gearcase







TILL 'N PLOW

WITH FULL ACCESSORY PACKAGE

- Serviceable, chain drive transmission
- Heat-treated slasher tines with replaceable bolt-on blades
- 72 RPM maximum tine speed
- Heavy-duty drag bar with spring loaded pin
- 1", 14-gauge tubular steel handles
- Includes A-frame cultivator, 8" furrower and 2 turn shovels
- Precision cast hitch with spring loaded pin
- 10 x 1.75 transport tires; 4.80 / 4.80 agricultural lug drive tires
- Tractor tires can be filled with water for improved traction
- Reverse option available

MANY POSSIBILITIES ONE PIECE OF EQUIPMENT



ITEM #	ENGINE	TRANSMISSION	TILLING WIDTH	TILLING DEPTH	WEIGHT	RETAIL
TP50B	163 cc Briggs & Stratton 750 Series	Chain Drive	14" or 26"	Up to 10"	200 lbs	\$1,289
TP50BR	163 cc Briggs & Stratton 750 Series	Chain Drive (w/ Reverse)	14" or 26"	Up to 10"	200 lbs	\$1,495



TINES

- Cut new ground for a garden
- · Landscape your yard
- Till in soil amendments
- Create flower beds



CULTIVATOR

- · Scratch out weeds
- · Adjust working width
- Work on either side of small plants (with depth wheel removed)



FURROWER

- · Makes rows
- · Plow out tough weeds
- Use with depth wheel to plow at uniform level
- Adjust blade angle for soil conditions



TURN SHOVELS

- Hill potatoes or corn
- Push up dirt along rows
- Work both sides of small plants (with depth wheel removed)
- Work close to plants

HI-WHEEL PLOWS

VERSATILE, MINIMAL MAINTENANCE PLOW

- Perfect for smaller gardens
- Furrow, weed and plow your tilled soils
- Easy to push and maneuver
- Wood or steel handle
- Includes furrower, turn shovel and 5-tine cultivator attachments




ITEM #	HANDLE LENGTH	HANDLE MATERIAL	WHEEL DIAMETER	WHEEL MATERIAL	WEIGHT	RETAIL
BHW-24	4.5'	Wood	24"	Steel	20 lbs	\$141


SPIKE AERATORS

TOW BEHIND

- For sandy soils and smaller lawns
- Easily attach to your riding lawn mower
- Welded steel tines
- Utilize spikes to slice holes in the turf, pushing the soil aside to allow oxygen, water and nutrients to reach grass roots
- Turf heals more quickly
- No plugs of grass and dirt left behind
- Rotate tow bar to lower the drum for aeration or raise the drum for transport
- 410/350-4, 2-ply tires (for transport only) with greaseable ball bearings



ITEM#	AERATION WIDTH	TINE QUANTITY	SPIKE PENETRATION DEPTH	CAPACITY	WEIGHT	RETAIL
MSAT36	36"	78	2.75"	24 Gallons / 200 lbs	115 lbs	\$613
MSAT48	48"	102	2.75"	32 Gallons / 267 lbs	120 lbs	\$708



PLUG AERATORS

TOW BEHIND

- For clay soils and larger lawns
- Easily attach to your riding lawn mower
- Bolt-in spoons
- Utilize built-in spoons to remove plugs of soil from the turf to allow oxygen, water and nutrients to reach the grass roots
- Reduces soil compaction
- Encourages root growth
- Rotate tow bar to lower the drum for aeration or raise the drum for transport
- 410/350-4, 2-ply tires (for transport only) with greaseable ball bearings



ITEM#	AERATION WIDTH	TINE QUANTITY	PLUG PENETRATION DEPTH	CAPACITY	WEIGHT	RETAIL
MSP36	36"	36	4"	24 Gallons / 200 lbs	125 lbs	\$768
MSP48	48"	44	4"	32 Gallons / 267 lbs	135 lbs	\$896

TRIMMASTERS

FOR ROUGH CUTTING TO FINISH

- The power of a lawn mower, the versatility of a string trimmer
- Get close to fence rows, trees, landscaping and other hard to reach areas
- 3/4" shaft
- Side discharge shield
- 1", 14 gauge tubular steel handles
- Heavy-duty cutting cord
- Aluminum glide bowl
- 16" steel ball tires



ITEM #	ENGINE	CUTTING WIDTH	CUTTING HEIGHT	CUTTING CORD	WEIGHT	RETAIL
MBWT5B	190 cc Briggs & Stratton 625 Series	24"	1-7/8" & 3-3/4"	0.155" Diameter	95 lbs	\$639
MBWT5BN	190 cc Briggs & Stratton 625 Series	24"	1-7/8" & 3-3/4"	0.155" Diameter	95 lbs	\$660
RMBWT5HN	187 cc Honda GX190	24"	1-7/8" & 3-3/4"	0.155" Diameter	95 lbs	\$876







EDGER

WALK-BEHIND

- All steel construction
- 5/8" hardened steel shaft
- 1", 14 gauge tubular steel
- Dual belt design
- 6 position depth setting
- Star blades with spacer for maximum trenching width
- · High speed bearing
- Ideal for invisible dog fences and low voltage wire installations
- 8" heavy-duty tires



ITEM #	ENGINE	BLADE	DEPTH SETTINGS	WEIGHT	RETAIL
RME4HWT	118 cc Honda GX120	Two, 9"	6	125 lbs	\$1,103







SPRINKLERS

WELDED OR COLLAPSIBLE

- Non-clog, corrosion-resistant brass sprinkler heads
- Available for 1/2" or 3/4" fittings
- Powder coated steel construction



SPRINKLER STANDS W/ SPRINKLER HEAD

ITEM#	STAND TYPE	CASE QTY	CONNECTION SIZE	CONNECTION STYLE	DUAL HOSE CONNECT	HEIGHT	WEIGHT	RETAIL
150-A	Collapsible	6	1/2" NPT Male	Standard	No	36"	6 lbs/ea.	\$55
190BFC	Collapsible	N/A	3/4" NPT Male	Standard	No	42"	14 lbs	\$94

SPRINKLER STANDS ONLY (NO SPRINKLER HEAD)

ITEM#	STAND TYPE	CASE QTY	CONNECTION SIZE	CONNECTION STYLE	DUAL HOSE CONNECT	HEIGHT	WEIGHT	RETAIL
140	Welded	N/A	1/2" NPT Male	Standard	No	36"	5.5 lbs	\$33
142	Welded	N/A	1/2" NPT Male	Flo-Thru	Yes	36"	5.5 lbs	\$47
150	Collapsible	N/A	1/2" NPT Male	Standard	No	36"	5.5 lbs	\$38
190	Collapsible	N/A	3/4" NPT Male	Standard	No	42"	13.5 lbs	\$72

SPRINKLER ACCESSORIES

ITEM#	DESCRIPTION	RETAIL
310	Extension, 1/2" x 24" (For All 1/2" Stands)	\$14

ITEM#	DESCRIPTION	RETAIL
485	Hose Swivel 1/2" NPSXNH 3/4"	\$6
486	Hose Swivel 3/4" NPSXNH 3/4"	\$9



T-POST SPRINKLER BASE W/ SPRINKLER HEAD

ITEM#	STAND TYPE	CONNECTION SIZE	CONNECTION STYLE	DUAL HOSE CONNECT	WEIGHT	RETAIL
TP12H	T-Post	1/2"	Standard	No	2 lbs	\$47
TP12FH	T-Post	1/2"	Flo-Thru	Yes	2 lbs	\$55

T-POST SPRINKLER BASE ONLY (NO SPRINKLER HEAD)

ITEM#	STAND TYPE	CONNECTION SIZE	CONNECTION STYLE	DUAL HOSE CONNECT	WEIGHT	RETAIL
TP12	T-Post	1/2"	Standard	No	1.5 lbs	\$31







GREASE, OIL & FLUIDS LOG SPLITTER COVER METERS OIL CHANGING AID PUMP ACCESSORIES ROTOTILLER







UNIVERSAL LOG SPLITTER COVER PROTECT YOUR LOG SPLITTER

- PVC coated polyester material
- Elastic bottom hem
- Fits most 22-37 ton log splitters (horizontal position)
- Durable and water resistant, to keep your log splitter protected from even the harshest weather elements
- •8'Lx9'Wx3'H



ITEM # DESCRIPTION

RETAIL \$90

GNE-1100-CVR Universal Log Splitter Cover







FRONT TINE ROTOTILLER

3365 SERIES

- Ergonomically designed handle bars for powerful and comfortable handling
- Handle bars fold down for compact storage
- Long wheelbase and drag stake for stability
- Large diameter, extending wheels track over soil easily
- Gear drive transmission

ITEM#

3365H

• Two-year limited tiller warranty; 90-day limited Honda engine warranty

QUANTITIES ARE LIMITED

Hurry while supplies last.

160 cc Honda GCV160

ENGINE



TINE SPEED

160 RPM



GEAR DRIVEN
able gear drive transmission ensu

Reliable gear drive transmission ensures the power and reliability you need.



TILLING WIDTH

11", 16" or 21"

TILLING DEPTH

11"

DURABLE CONSTRUCTION

Heavy forged tines, sturdy components and all steel construction offer rugged durability.



WEIGHT

109 lbs

RETAIL

\$499

WHEELS

Large diameter wheels track over soil easily and are extendable for added stability.

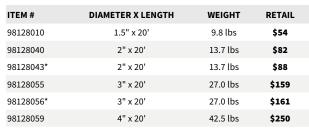
PUMP ACCESSORIES

FROM APACHE



PVC HOSE KITS, SUCTION

• With male/female pipe threaded couplings



^{*}With cam and groove couplers

PVC HOSE KITS, DISCHARGE

• With male/female pipe threaded couplings

ITEM#	DIAMETER X LENGTH	WEIGHT	RETAIL
98138010	1.5" x 25'	4.2 lbs	\$34
98138043	2" x 25'	6.5 lbs	\$69
98138045	2" x 50'	10.2 lbs	\$62
98138063	3" x 25'	11.5 lbs	\$114
98138065	3" x 50'	19.5 lbs	\$123
98138075	4" x 50'	26.4 lbs	\$172

MALE QUICK COUPLERS

- Cam and groove assembly
- · Adapters mount directly to the pump which allows it to accept quick-coupler hoses

ITEM#	COUPLER TYPE	SIZE (INNER DIAMETER)	RETAIL
50400000	Male FNPT (A)	1.5"	\$5
50400010	Male FNPT (A)	2"	\$5
50400020	Male FNPT (A)	3"	\$9
50400030	Male FNPT (A)	4"	\$16

STRAINERS, STEEL

ITEM#	ТҮРЕ	RETAIL
70002780	2" Strainer	\$9
70002800	3" Strainer	\$26

ITEM#	TYPE	RETAIL
70002780	2" Strainer	\$9
70002800	3" Strainer	\$26

SHORT SHANK GASKETS

ITEM#	SIZE (INNER DIAMETER)	RETAIL
43081292	2"	\$0.87
43081314	3"	\$1.33
43081349	4"	\$1.80

METERS FROM GDI



SFT806-0222



70009706

N111-0100-1005

FEMALE QUICK COUPLERS

· Cam and groove assembly

• Adapters modificallectly to the pump which
allows it to accept quick-coupler hoses

ITEM#	COUPLER TYPE	SIZE (INNER DIAMETER)	RETAIL
50400040	Female MNPT (B)	1.5"	\$11
50400050	Female MNPT (B)	2"	\$12
50400060	Female MNPT (B)	3"	\$18
50400070	Female MNPT (B)	4"	\$29

STRAINERS, POLYPROPYLENE

ITEM#	TYPE	RETAIL
70000504	2" Round Holes	\$23
70001500	3" Round Holes	\$30

3" Square Holes

\$34

PIN LUG SPANNER WRENCHES

ITEM #	SIZE (INNER DIAMETER)	RETAIL
43106007	2"	\$11
43107003	3"	\$14
43107518	4"	\$14



810LA14-1

ITEM #	ENGINE	DESCRIPTION	RETAIL
SFT806-0222	Tachometer	Tachometer to 7500 RPM and totalizing hour meter to 9999.9 hours	\$70
N111-0100-1005	Tachometer, Hour Meter, Resettable Timer, Flash Alert™ Maintenance Meter	Surface-mounted monitor runs hours and maintenance requirements on any gasoline engine; Flash Alert™ provides service reminders for LUBE and CHG OIL every 25 hours; Toggle button on front can be used to toggle between hour meter, resettable timers and Flash Alert™ service alarms; Installation is fast and easy with patented 1 wire inductive hookup; Self powered	\$40
810LA14-1	LED Volt Meter	12V DC Volt Meter; Displays equipment's DC voltage level using a 10 segment LED bar graph display; Each bar represents one volt and corresponds to the printed voltage on the meter face; termination: (2) 0.187 Faston tabs	\$35

OIL CHANGING AID

ELIMINATES MESSY OIL CHANGES

- Allows you to change the oil in your small, gas-powered engine without tipping, dismounting or modifying your engine in any way
- Fits engines with 1/4", 3/8", 10 mm, 12 mm, 14 mm, 16 mm or 20 mm oil ports
- High-quality brass fittings convert metric to SAE wrench sizes
- Custom-made SAE/metric fittings seal kit to engine with o-ring
- 300 PSI pressure tolerance
- Rubber retainer loop holds hose in place when not in use
- Sold in retail packaging (excludes Item # HON1414)
- · Perfect for small engines, generators, pressure washers, air compressors and more



ITEM #	APPLICATIONS	PORT	HOSE	LENGTH	WEIGHT	RETAIL
HON1010-C	Honda GX100, GX120, GX160, GX200 Kohler CS4, CS6	10 mm	1/4"	14"	1.0 lbs	\$21
HON1012-C	Honda iGX340, iGX390, GX240, GX270, GX340, GX360, GX390, GC160, GC190, GS190 Kohler CS8.5, CS10, CS12	10 mm	1/4"	14"	1.0 lbs	\$21
HON1014-C	Honda GX610, GX620, GX670 Kawasaki 3.7	10 mm	1/4"	14"	1.0 lbs	\$21
HON1420-C	Honda iGX440, GX630, GX660, GX690, GXV340, GXV390, GXV610, GXV620, GXV630, GXV660, GXV670, GXV690	10 mm	3/8"	14"	1.0 lbs	\$25
STAN1025-C	Briggs & Stratton Tecumseh (if 1/4" thread oil drain port)	1/4" NPT	1/4"	14"	1.0 lbs	\$21
STAN1438-C	Briggs & Stratton Tecumseh (if 1/4" thread oil drain port) Kohler Command OHC 16 HP and 18 HP	3/8" NPT	3/8"	14"	1.0 lbs	\$25

HOSE WITHOUT RETAIL PACKAGING

ITEM #	APPLICATIONS	PORT	HOSE	LENGTH	WEIGHT	RETAIL
HON1414	Honda GX610, GX620, GX670 Kawasaki 3.7	14 mm	3/8"	14"	1.0 lbs	\$25









BEFORE

AFTER

JUMBO START UP

- **Floor Display**
- Must qualify by purchasing a 40+ piece order
- FREE floor display
- FREE shipping included with opening order
- After initial order, dealer must buy 40 or more kits to qualify for FREE shipping

LG-DISPLAY.DRAINZIT (Qty: 1) DISPLAY BOX - 15659 (Qty: 1) DISPLAY HOOKS -15659 (Qty: 10)



JUNIOR START UP

Counter Display

- Must qualify by purchasing an 18+ piece order
- FREE counter display or FREE shipping included with opening order
- Item#

SM-DISPLAY.DRAINZIT (Qty: 1) DISPLAY BOX - 13219 (Qty: 1)

FUEL TREATMENT

FEATURING ENZYME TECHNOLOGY

- Makes engines start easily, run smoothly
- Improves power and fuel economy
- Helps prevent phase separation
- Stabilizes gas for up to 2 years
- Works in all 2 & 4 cycle engines
- Rejuvenates old/stale fuel
- · Eliminates gum, varnish & carbon deposits
- · Read testimonials online at www.startron.com





24 BOTTLE DISPLAY

1 OZ BOTTLES

- Gasoline additive
- Small engine formula
- Contains 24 bottles
- Treats 6 gallons each

ITEM#	RETAIL
14324.STAR	\$72



SINGLE BOTTLE

8 OZ BOTTLE

- Gasoline additive
- Small engine formula
- Treats 48 gallons each

ITEM #	RETAIL
14308.STAR	\$9



24 BOTTLE DISPLAY

8 OZ BOTTLES

- Gasoline additive
- Small engine formula
- Contains 24 bottles
- Treats 48 gallons each

ITEM#	RETAIL
14625.STAR	\$204



SINGLE BOTTLE

16 OZ BOTTLE

- Gasoline additive
- Concentrated formula
- Treats 256 gallons each

ITEM #	RETAIL
93016.STAR	\$30





48 BOTTLE DISPLAY

8 OZ BOTTLES

- Gasoline additive
- Small engine formula
- Contains 48 bottles
- Treats 48 gallons each

ITEM #	RETAIL
14649.STAR	\$408





HYDRAULIC FLUID

FROM MAG 1®

- · Maintains viscosity, even under higher operating temperatures, and has sufficient reserve of key additives, resulting in longer fluid life and reduced operating costs
- Reduced foaming ensures smooth, efficient operation and proper lubrication of all parts
- 2.5 gallon

ITEM #	RETAIL
10366.WAR	\$36



MOTOR OILS FROM ACCEL®

- Reduced friction for excellent protection against engine wear and improved fuel economy
- High resistance to viscosity & thermal breakdown
- Fights volatility burn-off to minimize engine deposits and exhaust emissions
- 1 Quart

ITEM #	RETAIL
24001.WAR (5W-30)	\$3.99
24002.WAR (10W-30)	\$3.99





LITHIUM GREASE

FROM ACCEL®

- General purpose
- Formulated in high quality base oil
- Use for general applications
- 14 oz tube

ITEM #	RETAIL
32371.WAR	\$3.49



CHIPPER KNIVES
STUMP GRINDER BOLTS
STUMP GRINDER POCKETS
STUMP GRINDER TEETH









CEI 500 SERIES

STUMP GRINDER TEETH & POCKETS

- Feature a tungsten carbide tip
- Available in left, right or straight
- \bullet 1/2" x 1/2" shank allows them to fit in standard 1/2" x 1/2" pockets
- Pocket does not need to be removed to change teeth simply loosen the bolts, remove existing teeth, replace with new teeth and retorque the bolts to 220-225 ft lbs
- Use CEI bolts (see page 58)





ITEM#	DESCRIPTION	RETAIL
5003.CEI	Tooth: Left	\$4.50
5001.CEI	Tooth: Straight	\$4.50
5002.CEI	Tooth: Right	\$4.50
5004.CEI	Pocket: Countersunk	\$8.27
5005.CEI	Pocket: Fine Threaded	\$8.27

CEI 800 SERIES

STUMP GRINDER TEETH & POCKETS

- Feature a patented (PAT. 4759394) cutting angle similar to a saw blade that produces a slicing action compared to the impacting/ tearing action of competitors' teeth
- Tungsten carbide tip is silver soldered in place and protected by the stone collar
- Pocket does not need to be removed to change teeth simply loosen the bolts, remove existing teeth, replace with new teeth and retorque the bolts to 220-225 ft lbs
- Use CEI bolts (see page 58)





ITEM#	DESCRIPTION	RETAIL
8003.CEI	Tooth: Left	\$8.06
8001.CEI	Tooth: Straight	\$8.06
8002.CEI	Tooth: Right	\$8.06
8008.CEI	Pocket: Countersunk	\$8.27
8009.CEI	Pocket: Fine Threaded	\$8.27

CEI 800V SERIES

STUMP GRINDER TEETH & POCKETS

- Designed to lock securely into Vermeer Pro-Series stump grinder pockets
- Feature a patented (PAT. 4759394) cutting angle similar to a saw blade that produces a slicing action compared to the impacting/tearing action of competitors' teeth
- Tungsten carbide tip is silver soldered in place and protected by the stone collar
- Torque the bolts to 220-225 ft lbs
- Use CEI bolts (see page 58)





ITEM #	DESCRIPTION	RETAIL
80033.CEI	Tooth: Left	\$8.06
80011.CEI	Tooth: Straight	\$8.06
80022.CEI	Tooth: Right	\$8.06
8008.CEI	Pocket: Countersunk	\$8.27
8009.CEI	Pocket: Fine Threaded	\$8.27

CEI DUAL 800 SERIES

STUMP GRINDER TEETH & POCKETS

- Feature a patented (PAT. 4759394) cutting angle similar to a saw blade that produces a slicing action compared to the impacting/tearing action of competitors' teeth
- Tungsten carbide tip is silver soldered in place and protected by the stone collar
- Two teeth in one, simply rotate the tooth 180° for a fresh cutting edge
- Torque the bolts to 220-225 ft lbs
- Use CEI bolts (see page 58)



ITEM #	DESCRIPTION	RETAIL
8206.CEI	Tooth: Left	\$12.95
8207.CEI	Tooth: Straight Left	\$12.95
8208.CEI	Tooth: Right	\$12.95
8209.CEI	Tooth: Straight Right	\$12.95
8008.CEI	Pocket: Countersunk	\$8.27
8009.CEI	Pocket: Fine Threaded	\$8.27

GLADIATOR SERIES

STUMP GRINDER TEETH & POCKETS

- Cutting angle increases cutting speed, eliminates pocket/bolt wear and produces the smoothest cut ever
- Aggressive nature of the Gladiator teeth mean it is not necessary to run as many cutter teeth – often only half the number of normal teeth are needed
- Dual shoulder helps lock the Gladiator tooth securely in the pocket
- Ideal for customers wanting to purchase less frequently
- Torque the bolts to 220-225 ft lbs
- Use CEI bolts (see page 58)



ITEM #	DESCRIPTION	RETAIL
90061.CEI	Tooth: Straight Left	\$15.24
9006A.CEI	Tooth: Bent	\$15.24
8008.CEI	Pocket: Countersunk	\$8.27
8009.CEI	Pocket: Fine Threaded	\$8.27

S-PRO SERIES

STUMP GRINDER TEETH & POCKETS

- Heavy-duty shank with an oval indent for a perfect fit into the S-Pro pocket and any other 3/4" pockets
- S-Pro Series is also a fit for Vermeer's Pro Series pockets
- Placement is easy as the notch allows a quick and secure fit of the indented shank into the pocket
- Pocket fits both sides of the wheel for a universal one-pocket inventory
- Torque the bolts to 220-225 ft lbs
- Use CEI bolts (see page 58)



ITEM#	DESCRIPTION	RETAIL
8013.CEI	Tooth: Left	\$8.06
8011.CEI	Tooth: Straight	\$8.06
8012.CEI	Tooth: Right	\$8.06
8014.CEI	Pocket: S-Pro	\$8.27

CEI UNI-PRO POCKET

FOR CEI STUMP GRINDER TEETH

- A reversible, universal pocket that can go on either side of the wheel
- Pocket fits all CEI teeth series, except the CEI 500 Series
- Pocket fits both sides of the wheel for a universal one-pocket inventory
- Use CEI bolts (see page 58)



ITEM #	DESCRIPTION	RETAIL
8015.CEI	Pocket: Uni-Pro	\$8.27

CEI ACCESSORIES

ITEM #	DESCRIPTION	RETAIL
70075	Green Wheel: Sharpen the carbide tips of your stump grinder teeth.*	\$42.84
900024-T	Hex Socket: Quickly install and/or remove bolts.	\$8.00
800999	Tungsten Carbide Tips: Silver solder these carbide tips onto your existing teeth for a fresh cutting surface.	\$8.00

*CAUTION: Follow all safety guidelines as printed on the green wheel. Some of the steel behind the carbide may have to be removed. DO NOT sharpen the flat face of the carbide. Sharpening carbide can be hazardous to your health.

Use an approved breathing apparatus and eye protection when sharpening.







GREEN WHEEL HEX SOCKET TUNGSTEN CARBIDE TIPS

GREENTEETH® 500 SERIES STUMP GRINDER TEETH & POCKETS

- For stump grinders under 18 HP
- Available in green or red
- Green teeth feature a shallower dish on the concave carbide tip providing more resistance, but a slower cut when compared to the red teeth
- Red teeth feature a deeper dish on the concave carbide tip making them more aggressive with a faster cut than green teeth, but less impact resistance to the red teeth
- Three-position indexable just loosen, turn and tighten for a fresh sharp edge.
- Torque the bolts to 180-200 ft lbs
- •Use LoPro™ bolts (see page 58)



ITEM #	DESCRIPTION	RETAIL
783557	Tooth: Green	\$6.95
783557-1	Tooth: Red	\$6.95
783554	LoPro™ Pocket: Angled	\$8.25
784165	LoPro™ Pocket: Straight	\$8.25

GREENTEETH® 700 SERIES STUMP GRINDER TEETH & POCKETS

- For stump grinders 18-35 HP
- Three-position indexable just loosen, turn and tighten for a fresh sharp edge
- Wearsharp[™] design allows the tooth to retain a sharp cutting surface, unlike traditional teeth that tend to round over for a consistent cut through the lift of the tooth
- LoPro™ pockets feature a slim design that allows 3/4" clearance between the side of the pocket and the stump to prevent rubbing and wear
- Torque the bolts to 180-200 ft lbs
- Use LoPro™ bolts (see page 58)



ITEM#	DESCRIPTION	RETAIL
783558-700WS	Tooth: Wearsharp™	\$8.95
783559	LoPro™ Pocket: Angled	\$8.95
784166	LoPro™ Pocket: Straight	\$8.95

GREENTEETH® 900 SERIES STUMP GRINDER TEETH & POCKETS

- For stump grinders 35-90 HP
- Three-position indexable just loosen, turn and tighten for a fresh sharp edge
- Wearsharp[™] design allows the tooth to retain a sharp cutting surface, unlike traditional teeth that tend to round over for a consistent cut through the lift of the tooth
- LoPro™ pockets feature a slim design that allows 3/4" clearance between the side of the pocket and the stump to prevent rubbing and wear
- Torque the bolts to 180-200 ft lbs
- Use LoPro™ bolts (see page 58)



ITEM #	DESCRIPTION	RETAIL
783558-900WS	Tooth: Wearsharp [™] (For stump grinder wheels 23" and above)	\$10.95
783558-926WS	Tooth: Wearsharp [™] (For stump grinder wheels 22" and below)	\$10.95
783559-900LPA	LoPro™ Pocket: Angled	\$9.95
783559-900LPR	LoPro™ Pocket: Reverse	\$9.95
783559-900LPS	LoPro™ Pocket: Straight	\$9.95







GREENTEETH® 1100 SERIES

STUMP GRINDER TEETH & POCKETS

- For stump grinders over 90 HP
- Three-position indexable just loosen, turn and tighten for a fresh sharp edge
- Wearsharp™ design allows the tooth to retain a sharp cutting surface, unlike traditional teeth that tend to round over for a consistent cut through the lift of the tooth
- LoPro™ pockets feature a slim design that allows 3/4" clearance between the side of the pocket and the stump to prevent rubbing and wear
- Torque the bolts to 180-200 ft lbs
- Use Greenbolts (see page 58)



ITEM#	DESCRIPTION	RETAIL
783558-1100V	VS Tooth: Wearsharp™	\$13.95
783559-1100CE	BA LoPro™ Pocket: Angled, Counterbore	\$11.25
783559-1100Th	HA LoPro™ Pocket: Angled, Threaded	\$11.25
783559-1100CE	BR LoPro™ Pocket: Reverse, Counterbore	\$11.25
783559-1100Th	HA LoPro™ Pocket: Reverse, Threaded	\$11.25
783559-1100CE	3S LoPro™ Pocket: Straight, Counterbore	\$11.25
783559-1100TH	HA LoPro™ Pocket: Straight, Threaded	\$11.25

REVERSE-S™ KIT NEW FROM GREENTEETH®

- What sets the Reverse-S™ Cutting System apart from other wheels is the unique placement of the pockets in a reverse, spiral, step-out design that creates different cutting planes
- Cutting planes create a specific cutting pattern that:
 - 1. Provides a larger overall cutting arc
 - 2. Ensures the teeth are taking the proper amount of material for each pass
 - 3. Allows you to maintain a faster sweep speed
- Uses 900 Series LoPro™ pockets along with 2-sided Wearsharp™ teeth
- **Kit includes:** one Reverse-S[™] wheel, thirty 900 Series Wearsharp[™] teeth, twenty-four 900 Series LoPro™ angled pockets, four 900 Series LoPro™ straight pockets, two 900 Series LoPro™ right pockets, twelve LoPro™ 2-1/2" bolts, six LoPro™ 2-3/4" bolts, twelve LoPro™ 3" bolts, one Allen wrench/socket and mounting hardware specific to the stump grinder make and model application
- · Call for part numbers
- Dropship item direct to you with FREE shipping



ITEM #	DESCRIPTION	RETAIL
Call for Part Number	Reverse-S™	\$2,500

GREENWHEEL® KIT NEW FROM GREENTEETH®

- Using the same technology as the Quadwheel®, the Greenwheel® provides a performance upgrade with less of an investment
- Unique design of the wheel provides approximately a 30" gap between each set of teeth which offers several benefits:
 - 1. It allows you to start your cut farther into the stump
 - 2. Only one set of teeth are engaged at once and the break before the next set of teeth pass through the stump gives the motor a chance to regain RPM before starting another cut
 - 3. The arrangement of the teeth on each holder ensures the teeth will take the proper amount of material for each pass
- Uses only 2 holders, 6 Wearsharp™ teeth and 4 bolts, decreasing your maintenance costs
- Replaceable tooth holder is Grade 8 heat treated
- The placement of the holder is off-center which places the tooth nuts on the center line of the wheel thus protecting them from wear
- The holder places the teeth off the face of the wheel, significantly reducing wheel wear
- Replaceable mounting blocks use 3" LoPro™ bolts to secure the holders
- Kit includes: one Greenwheel®, six 900 Series Wearsharp™ teeth, two mounting blocks, two tooth holders, four 3" LoPro™ bolts, one Allen wrench/socket and mounting hardware specific to the stump grinder make and model application
- Call for part numbers
- Dropship item direct to you with FREE shipping



ITEM #	DESCRIPTION	RETA	\IL
Call for Part Number	Greenwheel® Kit	\$1,3	00

QUADWHEEL® KIT NEW FROM GREENTEETH®

- Using the same technology as the Greenwheel®, but has two additional holders that will cut through your stump even faster
- Unique design of the wheel provides approximately a 15" gap between each set of teeth which offers several benefits:
 - 1. It allows you to start your cut farther into the stump
 - 2. Only one set of teeth are engaged at once and the break before the next set of teeth pass through the stump gives the motor a chance to regain RPM before starting another cut
 - 3. The arrangement of the teeth on each holder ensures the teeth will take the proper amount of material for each pass
- Uses only 4 holders, 12 Wearsharp™ teeth and 8 bolts, decreasing your maintenance costs
- Replaceable tooth holder is Grade 8 heat treated
- The placement of the holder is off-center which places the tooth nuts on the center line of the wheel thus protecting them from wear
- The holder places the teeth off the face of the wheel, significantly reducing wheel wear
- Replaceable mounting blocks use 3" LoPro™ bolts to secure the holders in place
- **Kit includes:** one Quadwheel®, twelve 900 Series Wearsharp™ teeth, four mounting blocks, four tooth holders, eight 3" LoPro™ bolts, one Allen wrench/socket and mounting hardware specific to the stump grinder make and model application
- Call for part numbers
- · Dropship item direct to you with FREE shipping



ITEM #	DESCRIPTION	RETAIL
Call for Part Number	Quadwheel®	\$1.700

LEONARDI™ M1® BLUESHARK™ STUMP GRINDER TEETH

- Three-position indexable just loosen, turn and tighten for a fresh sharp edge
- Available in black, gold or red
- Black teeth are for regular soils, gold teeth are for rocky soils and red teeth are for sandy or clay soils
- No pocket, bolts or allen wrenches needed



ITEM#	DESCRIPTION	RETAIL
786403	Tooth: Black (For regular soils)	\$52.45
786461	Tooth: Gold (For rocky soils)	\$52.45
786462	Tooth: Red (For sandy/clay soils)	\$52.45







CEI BOLTS

ITEM #	SIZE	RETAIL
60032	1.75"	\$2.60
6004	2.00"	\$2.60
6005	2.25"	\$2.60
6006	2.50"	\$2.60
60106	2.75"	\$2.97
6007	3.00"	\$2.97
60034	3.50"	\$2.97

LOPRO™ BOLTS


ITEM #	SIZE	RETAIL
783555-1.75	1.75"	\$2.45
783555-2	2.00"	\$2.45
783555-2.25	2.25"	\$2.45
783555-2.5	2.50"	\$2.45
783555-3	3.00"	\$2.45

GREENBOLTS

ITEM #	SIZE	RETAIL
783555-1.75GB	1.75"	\$2.45
783555-2GB	2.00"	\$2.45
783555-2.25GB	2.25"	\$2.45
783555-2.5GB	2.50"	\$2.45
783555-2.75GB	2.75"	\$2.45
783555-3GB	3.00"	\$2.45

SIMONDS™ CHIPPER KNIVES

- A8 modified knife steel
- Heat treated to be very hard
- Provide best abrasion resistance, cutting edge retention and impact resistance
- Made in USA



ITEM #	LENGTH	WIDTH	THICKNESS	NUMBER OF HOLES	BEVEL ANGLE	WEIGHT	RETAIL
19052000	5-3/32	4	1/2	2	31	2.14 lbs	\$39.99
19071640	7-1/4	4	3/8	3	31	2.40 lbs	\$35.29
19071660	7-1/4	4	1/2	3	31	3.05 lbs	\$43.69
19071700	7-1/4	4-1/2	1/2	3	31	3.45 lbs	\$43.69
19103260	10-1/2	5	1/2	4	31	5.80 lbs	\$59.99
80870	10	5	5/8	5	30	7.35 lbs	\$78.99
19100250	10-1/2	5-1/2	5/8	4	31	6.86 lbs	\$69.99

TERMS & POLICIES

OF GNE

PAYMENT TERMS

- · Customers that qualify for credit are given terms of 1% 10 NET 30 unless otherwise stated in seasonal programs. Customers that do not qualify for open credit will be set up as credit card only.
- Credit card payments are excluded from early payment discounts.
- Past due outstanding invoices may be charged 1.5% interest monthly.
- · Great Northern Equipment (GNE) accepts cash, check, Visa, MasterCard, Discover Card, American Express, Paypal, money orders, bank wire transfer and ACH electronic transfer payments. Credit card charges over \$25,000 must be approved on a case by case basis.
- International shipments required prepayment via wire transfer.
- A \$30.00 bank fee will be applied to all NSF checks.
- Past due accounts will be placed on credit hold until account is paid to current. Past due accounts over 60 days may lose credit terms or have their credit limit restricted with GNE. Prepayment or credit card payment may be required on future orders.
- · Invoices for all orders will be distributed electronically via e-mail the following business day.
- · GNE reserves the right to change/correct payment terms without prior notice.
- · For more information, call to request the GNE Accounts Receivable policy.

PRICING

- Prices are subject to change without notice.
- · GNE reserves the right to correct pricing errors on any/all print/electronic media.
- . The prices printed in this catalog are the manufacturers' suggested retail prices. Your price will vary, depending upon purchase volume and freight.
- · Contact GNE to determine your discount from retail price. Possession of a GNE catalog does not constitute a right to buy.

SHIPPING

- Unless a preference is indicated on the purchase order, orders will be shipped best way.
- · If GNE is unable to fill an entire order, partial shipment will be made unless "Ship Complete" is indicated on the
- · Customer will calls are invited with a minimum 4 hour notice provided. Hours are 8 a.m. to 4:30 p.m. If possible, please notify sales of pick-up date at time of order placement.
- If will call product is not picked up within 3 business days, the order will be canceled.

FREIGHT

- . The customer is responsible for filing a freight claim with the freight carrier for any freight damaged product. Notify the carrier once open if damaged. We recommend noting on the freight bill any noticeable damage to carton or product. Save all packing and cartons for the carrier to inspect. This ensures proper freight claim handling.
- GNE must be notified of any product shortages within 24 hours of receipt
- · Freight is FOB Rogers, MN
- · Additional charges may apply for manufacturer direct shipments.

- · All returns must have a Sales Return Order number (SRO#) from Great Northern Equipment clearly marked on the exterior of the package or it will be refused. SRO#'s can be obtained by contacting a member of the Power Team.
- Parts returns are subject to a 20% restocking fee. Parts must be in original packaging.
- · Returns of power equipment must be approved in advance, returned in new condition and will be subject to a restock fee.
- · All special orders are non-cancelable, non-returnable and may be subject to a payment deposit.
- Special orders are non-cancelable and non-returnable.

INTERNET SALES

· Dealer shall not, directly or indirectly, sell any products by mail order or over the internet to geographies in which the dealer has no sales, installation and/or service personnel. Dealer shall sell the products only to customers located within the United Sates and that are located within the geographic area where the Dealer's sales force makes regular face-to-face visits with customers. The dealer's service staff shall set-up and instruct the user on the equipment (face-to-face), and provide after sale service and repairs. The customer must be located within a reasonable distance of the selling dealer's showroom. Please refer to product line specific rules and regulations prior to selling via the internet in your local dealer market.

CUSTOMER COMMUNICATION

 Customers are required to complete a customer set up form. GNE requires contact information for Accounts Payable and Purchasing before completion of customer setup.

See complete terms and policies under: Customer Support > Customer Setup Form at gnedi.com





WHOLESALE SUPPLIER TO DEALERS AND RENTAL CENTERS













HOURS OF OPERATION

8 AM - 5 PM CST, MONDAY - FRIDAY

WILL CALL HOURS

8 AM - 4:30 PM CST, MONDAY - FRIDAY Note: 4 hour minimum notice required

REMITTANCE ADDRESS

Great Northern Equipment PO Box 860396 Minneapolis, MN 55486-0396

*For payments only.



GREAT NORTHERN EQUIPMENT

MAIN OFFICE (MINNESOTA)

20195 South Diamond Lake Road, Suite 100 • Rogers, MN 55374
Office Administration: (866) 297-5075 / (763) 428-3569
Customer Service: (800) 822-0295 / (763) 428-2237 / sales@gnedi.com
Technical Support: (866) 297-4918 / (763) 428-6092
Fax: Toll Free (866) 779-9963 / Local (763) 428-4821

DISTRIBUTION WAREHOUSE (TEXAS)

Grand Prairie, TX 75052 Customer Service: (320) 212-1227 / stephen.black@gnedi.com

SERVING THE FOLLOWING INDUSTRIES: AGRICULTURE • COMMERCIAL • HARDWARE • LAWN & GARDEN • RENTAL

